

LCFF Budget Overview for Parents

Local Educational Agency (LEA) Name: Aspire Langston Hughes Academy

CDS Code: 39686760118497

School Year: 2023-24 LEA contact information:

Leonard Jones

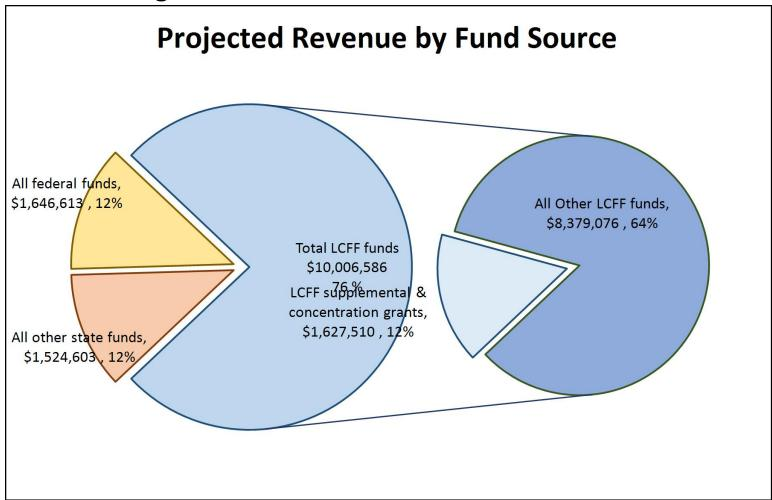
Principal

Leonard.Jones@aspirepublicschools.org; data-contact@aspirepublicschools.org

(209) 943-2389

School districts receive funding from different sources: state funds under the Local Control Funding Formula (LCFF), other state funds, local funds, and federal funds. LCFF funds include a base level of funding for all LEAs and extra funding - called "supplemental and concentration" grants - to LEAs based on the enrollment of high needs students (foster youth, English learners, and low-income students).

Budget Overview for the 2023-24 School Year

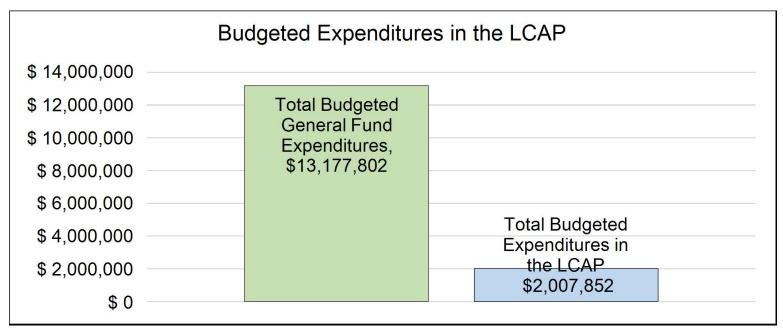


This chart shows the total general purpose revenue Aspire Langston Hughes Academy expects to receive in the coming year from all sources.

The text description for the above chart is as follows: The total revenue projected for Aspire Langston Hughes Academy is \$13,177,802, of which \$10,006,586 is Local Control Funding Formula (LCFF), \$1,524,603 is other state funds, \$0 is local funds, and \$1,646,613 is federal funds. Of the \$10,006,586 in LCFF Funds, \$1,627,510 is generated based on the enrollment of high needs students (foster youth, English learner, and low-income students).

LCFF Budget Overview for Parents

The LCFF gives school districts more flexibility in deciding how to use state funds. In exchange, school districts must work with parents, educators, students, and the community to develop a Local Control and Accountability Plan (LCAP) that shows how they will use these funds to serve students.



This chart provides a quick summary of how much Aspire Langston Hughes Academy plans to spend for 2023-24. It shows how much of the total is tied to planned actions and services in the LCAP.

The text description of the above chart is as follows: Aspire Langston Hughes Academy plans to spend \$13,177,802 for the 2023-24 school year. Of that amount, \$2,007,852 is tied to actions/services in the LCAP and \$11,169,950 is not included in the LCAP. The budgeted expenditures that are not included in the LCAP will be used for the following:

Salaries & benefits are not included for the following positions: core teachers, specialist teachers (those not highlighted in the LCAP), instructional assistants, special education, after school program, and campus operations (including front office, administration, facility, and cafeteria).

Some operating expenses are also not in the LCAP, including but not limited to: education and physical education materials, conferences & travel, field trips, rent, utilities, food services, management fees (regional office, authorizer, SELPA), insurance, interest, depreciation & amortization, and contributions to reserves.

The LCAP does not include other non-LCFF funds and other state grants since these funds will be accounted for in other documentation in compliance with reporting requirements, however the amount of non-LCFF funds and other state grants is accounted for in the total general fund expenditures shown above.

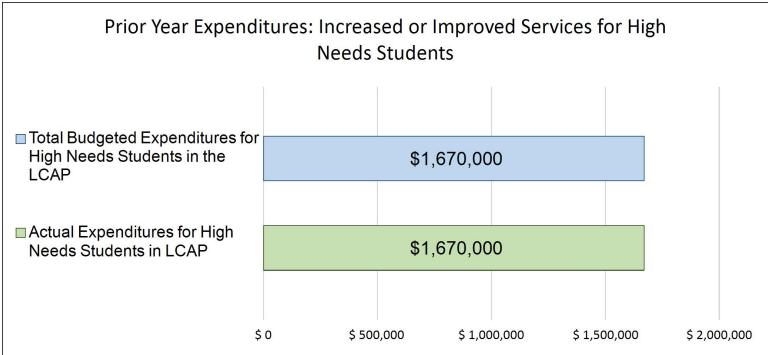
Increased or Improved Services for High Needs Students in the LCAP for the 2023-24 School Year

In 2023-24, Aspire Langston Hughes Academy is projecting it will receive \$1,627,510 based on the enrollment of foster youth, English learner, and low-income students. Aspire Langston Hughes Academy must describe how it

intends to increase or	r improve services fo	r high needs studen	ts in the LCAP. Asp	ire Langston Hughe	es Academy
plans to spend \$1,68	7,750 towards meetir	ng this requirement,	as described in the I	_CAP.	

LCFF Budget Overview for Parents

Update on Increased or Improved Services for High Needs Students in 2022-23



This chart compares what Aspire Langston Hughes Academy budgeted last year in the LCAP for actions and services that contribute to increasing or improving services for high needs students with what Aspire Langston Hughes Academy estimates it has spent on actions and services that contribute to increasing or improving services for high needs students in the current year.

The text description of the above chart is as follows: In 2022-23, Aspire Langston Hughes Academy's LCAP budgeted \$1,670,000 for planned actions to increase or improve services for high needs students. Aspire Langston Hughes Academy actually spent \$1,670,000 for actions to increase or improve services for high needs students in 2022-23.



Local Control and Accountability Plan

The instructions for completing the Local Control and Accountability Plan (LCAP) follow the template.

Local Educational Agency (LEA) Name	Contact Name and Title	Email and Phone
Aspire Langston Hughes Academy	Leonard Jones	leonard.jones@aspirepublicschools.org
	Principal	(209) 943-2389

Plan Summary [2023-24]

General Information

A description of the LEA, its schools, and its students in grades transitional kindergarten–12, as applicable to the LEA.

Aspire Langston Hughes Academy (LHA), founded in 2006, is a College-For-Certain secondary charter school within the Aspire Public Schools network. Aspire Public Schools is a non-profit organization that operates high performing charter schools across the state of California that focus on one goal - preparing urban students for college. LHA is authorized through Stockton Unified School District in San Joaquin County. In 2022, ASC WASC accredited our school with a 6-year term. In the fall of 2023, we anticipate an enrollment of approximately 830 students.

Aspire Langston Hughes Academy is celebrating 16 years of service to the San Joaquin County community and continues to serve our Stockton families. Our site serves a little under 800 students and is so proud that we can say there are 17 different languages that are spoken on our campus. The diversity that is on our campus is vast, but at the same time can feel very limited. It has been our goal over the last few years to make a conscious effort to listen to our minority groups and really find out how to make all of our different groups of students and families feel connected to our school and community. In the past two years, we have had the opportunity to add different enrichments, clubs, organizations (ECOs) to foster belonging and voice for our smaller ethnic populations.

Along with our growth in diversity in our population, we have also provided equity training to our staff members and encourage curriculum adjustments that will be more inclusive of all students that represent our campus. We are very pleased with the changes that have been made and look forward to adding additional classes like Ethnic Studies and a wide variety of college courses featuring different ethnic backgrounds (Mexican-American History, Asian Studies...). As we continue to grow as a site we strive to continue to grow as professionals,

so that we are providing our students with the highest quality of education to all students that step onto our campus.

LHA serves approximately 800 students from grades 6-12. Our student body profile is made up of 64% Latino, 16% African American, 7% Asian, and 4% Caucasian with 67 % of students eligible for free and reduced lunch and 12% of students designated as English Learners.

Most LHA senior class graduates with 100% acceptance to four-year universities in addition to earning a minimum of 15 college units. As a result of our early college model, LHA has produced close to 30 students who, at the end of their senior year, completed enough college units to earn an Associate of Arts degree. Recently, LHA graduates were offered college acceptances to top colleges throughout California including UCLA, USC, UC Davis, University of the Pacific, UC Irvine, UC Berkeley, and Stanford and colleges outside the state such as Howard, Morehouse, and the University of Pennsylvania. Our students also collectively received nearly \$1 million in scholarships and grants.

Over the past few years, in addition to our focus on developing students socially and emotionally and providing quality learning experiences, LHA has developed a robust athletic program that has won CIF Mountain Valley League championships in volleyball, basketball, softball, and soccer. LHA also offers baseball and cross-country.

School Vision & Mission

Vision: Every Titan scholar is prepared for college and life success.

Mission: Langston Hughes Academy's mission is to ensure high-quality teaching and learning that transforms student life trajectories through the following beliefs:

- Continuum of Care: Fosters a learning and wellness structure that extends beyond our classrooms to support and develop the whole child (school safety, social-emotional learning, restorative practices)
- Social & Racial Justice: Examines the inequities in existing social structures to combat barriers that serve as opportunity gaps to academic success (equity consciousness, cultural competence, culturally responsive teaching)
- Visual and Performing Arts: Promotes the self-expression of our scholars, harnessing their creative energy to empower self-actualization and individuation (drama, film, digital media)
- STEM: Designs opportunities for experiential learning, innovation, and inquiry, enabling scholars to gain competitive 21st Century skills to ensure college readiness (science, technology, engineering, mathematics)

Core Values:

- Community & Belonging: We believe in the strength of fellowship to create a sense of unity and safety that embraces the diverse perspectives and cultural backgrounds of others to promote authentic self-expression.
- Equity & Inclusion: We are unwavering in our commitment to fairness, justice, and culturally responsive practices to create a positive and inclusive learning environment that supports successful outcomes for our diverse learners.
- Excellence: We strive to serve our LHA community with distinction, believing in the brilliance of our Titan scholars, and arming them with the confidence for college to actualize and achieve their greatness.
- Bienestar | Care: We are dedicated to nurturing all aspects of self by sustaining our LHA community through self-care, social-emotional competence and cultural awareness to establish a culture of belonging and safety conducive to academic risk-taking.
- Ganas | Resilience: We empower our Titan scholars to transcend injustice and adversity to become agents of change through self-determination and perseverance to seize their dreams, and bring them to fruition.

Student Learner Outcomes (SLOs):

What it means to be a Titan. A Titan is "one that stands out for greatness of achievement," and consistently honors their commitment to being safe, responsible, and accountable.

TITAN Pillars

Titans demonstrate the following traits derived from the LHA pillars...

- Tenacious: Titans are persistent, resilient, and persevere with grit and self-determination to complete challenges, no matter how arduous, with the use of tenacity and optimism.
- Insightful: Titans engage in critical thinking to provide insightful and academic contributions to enhance scholarship, and routinely practice self-reflection to help build personal character.
- Triumphant: Titans triumph over challenges, conquer hardships inside and outside the classroom, and are eager to celebrate their individual achievements as well as those of their peers.
- Authentic: Titans are unafraid to be their authentic selves and to genuinely express their unique perspectives so that every TITAN'S cultural identity is honored and valued in each classroom.
- Noble: Titans possess integrity through noble actions, self-accountability, and self-awareness to emerge as role models and noteworthy individuals in their classrooms and communities.
- Scholars: Titans are capable scholars who strive to "stand out for greatness of achievement," to distinguish themselves in academics, intellect, citizenship, and excellence in all they do.

Mascot: Phoenix

Cultural significance of birds to idigenous and ancestral groups Symbolic: renewal, rebirth, resilience Rising from the ashes to soar above it all

Aligns to our commitment to cultural responsiveness, social & racial justice, inclusiveness, and equity

Reflections: Successes

A description of successes and/or progress based on a review of the California School Dashboard (Dashboard) and local data.

Based on a review of performance on the state indicators (California School Dashboard-2022/Langston Hughes Academy) and local performance indicators included in the LCFF Evaluation Rubrics, progress toward LCAP goals, local self-assessment tools, educational partner input, or other information, LHA has demonstrated the following successes:

Graduation Rate

- LHA's graduation rate is currently 96.6% which is 9% higher than the states average.
- Our socioeconomically disadvantaged student population graduation rate is 97.1% which is 12% higher than the state average
- Our Hispanic population's graduation rate is 98.2% which is 13% higher than the states average.

ELL Learner Progress

- 70.4% of our ELL students are making progress toward English language proficiency which is 20% higher than the states average
- 89% of our ELL students either progressed at least on ELPI level or stated the same.

Reflections: Identified Need

A description of any areas that need significant improvement based on a review of Dashboard and local data, including any areas of low performance and significant performance gaps among student groups on Dashboard indicators, and any steps taken to address those areas.

These areas of growth are based on a review of student achievement data, observations of classroom instruction, and interviews with a broad range of school educational partners. The growth areas and steps taken to address those areas are consolidated and summarized as follows:

- Reading
- · chronic absenteeism
- · suspension rate

The following are steps that we will take to address the areas in need of improvement:

- 1. Maintain staffing plans and PD plans that enable us to focus on social-emotional learning, PBIS, and overall sense of belonging at school.
- 2. Maintain and expand focus on MTSS, especially with respect to differentiated academic and behavioral supports. Also implement a "House System" that will foster a greater sense of belonging
- 3. Maintain and expand focus on English Language Development programming in both "designated" and "integrated" contexts, accompanied by PD for staff members.
- 4. Introduce Reading Horizon to teachers and students with proper PD and supports to determine if this platform is beneficial to increase our students reading and comprehension levels across the board

LCAP Highlights

A brief overview of the LCAP, including any key features that should be emphasized.

Our LCAP highlights three goals for the new cycle. Our goals are as listed: (1) We will ensure all scholars are meaningfully engaged in rigorous, standards-aligned, and culturally responsive academic programming (2) We will cultivate communities that foster inclusive, joyful, and safe learning environments, and (3) We will ensure all scholars have access to a team of diverse, effective, and thriving professionals

who are developed and supported academic excellence and enact culturally responsive and anti-racist practices. Our goals support a holistic approach for positive school improvement in academic, social, and behavioral outcomes.

Comprehensive Support and Improvement

An LEA with a school or schools eligible for comprehensive support and improvement must respond to the following prompts.

Schools Identified

A list of the schools in the LEA that are eligible for comprehensive support and improvement.

Aspire Langston Hughes Academy

ATSI for the following student groups: Two or more races, students with disabilities, white, English learners, African American

Support for Identified Schools

A description of how the LEA has or will support its eligible schools in developing comprehensive support and improvement plans.

Next school year we plan to

- 1. Hire another Dean of Students that will support Middle school specifically
- 2. Implement reading horizon an instructional reading tool geared toward supporting not only the ATSI student groups but all students
- 3. Implement a "House System" that will foster a climate of joy and inspire a greater sense of belonging amongst student groups in the ATSI.

Monitoring and Evaluating Effectiveness

A description of how the LEA will monitor and evaluate the plan to support student and school improvement.

Monitoring

- 1. In order to monitor the academic supports the team will closely monitor students grades, IREADY, MAP, and SBAC results to monitor the growth amongst our ATSI student groups.
- 2. To monitor culture we will administer and review panoramic survey allowing all stakeholders the space to speak and share freely.

Engaging Educational Partners

A summary of the process used to engage educational partners and how this engagement was considered before finalizing the LCAP.

At Aspire Langston Hughes Academy we believe educational partners engagement in an integral part of our school community. Throughout our LCAP development process, we consulted with the following educational partners groups:

- SSC (Parent Advisory Committee)
- ELAC/DE LAC
- Administration
- Teachers
- Other Teammates
- Administrators / Principals / Admin Team
- Support Staff (classified personnel)
- Parents
- Students
- Special Education Local Plan Area (SELPA) Administrator / Aspire CV Program Specialist

The LCAP engagement sessions, for the 2022-2023 school year, began on December 2022. Our educational partners engagement meetings occur each semester. During our time together, we look at our school's data as a community to better understand where we are and gather information to address concerns moving forward. We also engage in LHA community topics which impact the school. In our educational partners engagement meetings, we hold space for our educational partners to be involved in the conversation through multiple formats as each voice needs to be heard via ParentSquare, surveys, Zoom meetings, in-person meetings. We use the chat feature, whole forum discussion, polls, and surveys.

Student and school performance data is not only reviewed in our educational partners engagement meeting, it is also reviewed weekly by teachers for in-class assessments. Teachers gather together as a team to review the classroom data once a month. Our school as a whole reviews overall standardized testing data twice a year at "Step Back" data talks with our regional talks. This culmination of data is then presented to our educational partners.

A summary of the feedback provided by specific educational partners.

In the past it has been made clear that communication is the most important aspect of our school that they need to help all to be successful at our school. The feedback that we have received from our educational partners is that they would appreciate a chance to hear what is happening at our school before it happens. In the past we have offered invitations for members of our community to attend our School Site Council meetings, but our attendance was often times low and attended by the same people each time. After speaking with a number of people it was revealed that the times that we were offering these meetings did not fit into schedules of those that would like to attend. Our

site has been able to take that feedback and offer a virtual option for families to use zoom to log in from wherever they may be and to participate in an alternative way. We have also changed the time to a later start time to accommodate members of our educational partners group that may not be able to attend. These changes have been a great success and we have seen more members of our community participate in these meetings. We have also been able to record these meetings and put them on our ParentSquare communication site so that all members of our community can view what was discussed and email our admin team with concerns or questions.

Specific educational partners elicited feedback:

- SSC (Parent Advisory Committee)
- ELAC/DE LAC
- Administration
- Teachers
- Other Teammates
- Administrators / Principals / Admin Team
- Support Staff (classified personnel)
- Parents
- Students
- Special Education Local Plan Area (SELPA) Administrator / Aspire CV Program Specialist

Our educational partners have shared they would like to see more student support, especially with our ELL and Black student populations. Opportunities they presented were additional tutoring, bringing in speakers, and a focus on instructional materials in the classroom. Other ideas presented were around giving students the opportunity to expand their own cultural identities. They suggested we use a multi-pronged approach affinity groups for students, expand classroom content, along with having cultural events, educational partners also identified a need to spend on more technology to support robotics and/ or STEAM programs. As in previous years, several educational partners have requested a soccer field open campus for our soccer program.

A description of the aspects of the LCAP that were influenced by specific input from educational partners.

We can see where the LCAP was guided by our educational partners engagement in the following areas:

For Goal 1, we will ensure all scholars are meaningfully engaged in rigorous, standards-aligned, culturally responsive academic programming. Action Step #3: Curricular Resources

- Continued use and implementation of 21st century learning in academic programming (robotics, STEAM, computer science)
- Continued use and implementation of ELD curriculum and teacher development
- Continue to align and purchase ELA curricular resources for continued support of CCSS and culturally responsive texts that are representative

of our student population

Upgrade science materials to align to NGSS

We also included educational partners feedback in Goal 2 - We will cultivate communities that foster inclusive, joyful, and safe learning environments. Action #9: Outdoor Athletics Complex

- · Continue to build capacity toward an on-site library functional with personnel
- We will continue to engage our community and Home Office in support to expand our school's facilities to incorporate the following venue:

Soccer Field (with Track)

Baseball Field Softball Field

Our hope is to address our educational partners's recommendations for continued expenditures towards technology and integration of culturally responsive instructional materials. We also hope to fulfill our community's goal to have an athletics complex to serve our students and our community. In doing so, we are responding to our community's ask throughout the years, while underscoring our culture of belonging and joy Aspire values.

Goals and Actions

Goal

Goal #	Description
1	We will ensure all scholars are meaningfully engaged in rigorous, standards-aligned, culturally responsive academic
	programming.

An explanation of why the LEA has developed this goal.

This goal was developed to ensure that all Aspire students have access to a high quality, rigorous and culturally relevant education. This goal seeks to end disproportionate academic outcomes for historically underrepresented communities, and is in alignment with Aspire's mission and vision of preparing students to pursue and persist in college or any post-secondary pathway that is authentic to their identities. The actions towards this goal will focus on providing high quality, standards aligned curriculum and instruction, and data-driven interventions to promote student achievement.

This goal and its associated metrics and actions will ensure our progress towards the following LCFF Priorities:

- Priority 1: Basic Services
- Priority 2: Implementation of State Standards
- · Priority 4: Student Achievement
- Priority 5: Student Engagement
- Priority 8: Student Outcomes

Measuring and Reporting Results

Metric	Baseline	Year 1 Outcome	Year 2 Outcome	Year 3 Outcome	Desired Outcome for 2023–24
Smarter Balanced Assessment (SBAC)	SBAC ELA Results (SY 2018-2019)	SBAC ELA DFS (SY 2020-2021)	SBAC ELA DFS (SY 2021-2022)		* All: -43.9 * African
Results in English					American/Black: -84.9
Language Arts (ELA)	* All: -36.6	No data due to	* All: -49.9		* English Learners: -
	* African	COVID-19 pandemic.	* African		90
Distance from	American/Black: -51.4	,	American/Black: -90.0		* Socioeconomically
Standard (DFS)		internal assessments			disadvantaged: -54.5

Metric	Baseline	Year 1 Outcome	Year 2 Outcome	Year 3 Outcome	Desired Outcome for 2023–24
	* English Learners: - 91.8 * Socioeconomically disadvantaged: -50.9 * Hispanic/Latinx: - 44.3 * Students with Disabilities: -108.4	were used to monitor student academic progress.	* English Learners: - 96 * Socioeconomically disadvantaged: -60.5 * Hispanic/Latinx: -47 * Students with Disabilities: -140.1		* Hispanic/Latinx: -41 * Students with Disabilities: -134.1
Smarter Balanced Assessment (SBAC) Results in Mathematics Distance from Standard (DFS)	SBAC Math Results (SY 2018-2019) * All: -73.2 * African American/Black: -87 * English Learners: - 144.6 * Socioeconomically disadvantaged: -87.8 * Hispanic/Latinx: - 85.2 * Students with Disabilities: -167.4	SBAC Math DFS (SY 2020-2021) No data due to COVID-19 pandemic. iReady and other internal assessments were used to monitor student academic progress.	SBAC Math Results (SY 2021-2022) * All: -93.2 * African American/Black: - 120.2 * English Learners: - 137 * Socioeconomically disadvantaged: -103.2 * Hispanic/Latinx: -95 * Students with Disabilities: -155		* All: -87.2 * African American/Black: - 114.2 * English Learners: - 131 * Socioeconomically disadvantaged: -97.2 * Hispanic/Latinx: -89 * Students with Disabilities: -149
% of EL students making progress toward ELPAC proficiency	60.6% making progress towards English language proficiency (19-20 ELPAC)	ELPI data is unavailable until 2022. Instead we will use ELPAC as a metric for our EL students	2022 ELPI 70.4% of ELs making progress towards English language proficiency		65% will make progress towards English Language Proficiency

Metric	Baseline	Year 1 Outcome	Year 2 Outcome	Year 3 Outcome	Desired Outcome for 2023–24
% of EL students making progress toward ELPAC proficiency	We revised this measure based on the lack of ELPI data until 2022. Baseline and Year 1 outcome are the same.	2021 ELPAC percentages are: Level 1: 25.49% Level 2: 33.33% Level 3: 27.45% Level 4: 13.73%	2022 ELPAC percentages are: Level 1: 9.33% Level 2: 29.33% Level 3: 38.67% Level 4: 22.67%		2023 ELPAC percentages are: Level 1: 12% Level 2: 23% Level 3: 45% Level 4: 20%
High School Graduation Rate as a Percentage	93.3% (19-20 CA School Dashboard)	2021 Graduation Rate 92.6%	2022 Graduation Rate 96.6%		100% Graduation Rate
CA School Dashboard: College and Career Readiness as a percentage	61% prepared (19-20 CA School Dashboard)	2021 Data not reported on CA School Dashboard	2022 Data not reported on CA School Dashboard		100% are prepared according to CA School Dashboard College and Career Readiness Indicator
Sufficient Access to Standard-Aligned Materials As reported on SARC	(19-20 SARC) 100% Percent Students have access to their Own Assigned Copy	100% of students have access to their own assigned copy (20-21 SARC)	100% of students have access to their own assigned copy (21-22 SARC)		100% Percent Students have access to their Own Assigned Copy
Implementation of academic content and performance standards As reported on SARC	SY 2019-2020 100% of classrooms use standards aligned curriculum and materials	SY 2020-2021 100% of classrooms use standards aligned curriculum and materials	SY 2021-2022 100% of classrooms will use standards aligned curriculum and materials		100% of classrooms will use standards aligned curriculum and materials
How program and services will enable EL students to access	2019-2020 100% of English Language Learners	2020-2021	2021-2022		100% of English Language Learners participate in CCSS

Metric	Baseline	Year 1 Outcome	Year 2 Outcome	Year 3 Outcome	Desired Outcome for 2023–24
CCSS and ELD standards for gaining EL proficiency (Local Indicator, Priority 2 self-reflection)	participate in CCSS aligned ELD during designated and integrated ELD	100% of English Language Learners participate in CCSS aligned ELD during designated and integrated ELD	100% of English Language Learners participate in CCSS aligned ELD during designated and integrated ELD		aligned ELD during designated and integrated ELD.
4.b: % of pupils who successfully completed A-G	61% prepared (19-20 CDE DataQuest)	79.8% (20-21 CDE DataQuest)	2021-2022 74.7% (21-22 CDE DataQuest)		100% of our students have successfully completed A-Gs
4.e: % of students who passed AP exam with score of 3 or higher	N/A (No AP Courses offered in 19-20)	32% (8 out of 25 students) of our students who passed with a 3 or higher	2021-2022 33% AP tests with passing score of 3 or higher		100% of students who take AP exam will pass with a score of 3 or higher

Actions

Action #	Title	Description	Total Funds	Contributing
1.1	Curriculum	 Purchase needed curriculum replacements to ensure that all core subjects have standards-based and board-approved curriculum Purchase Reading Horizon, reading intervention curriculum Provide professional development for new curriculum purchases 	\$107,350.00	Yes

Action #	Title	Description	Total Funds	Contributing
1.2	Instruction	 Send at lead teachers to and admin Standards Institute (UnboundEd) e.g. Focus on classroom observation and feedback of Standards/Task alignment Provide regular time for data discussions (through shared preps, release days with substitutes, or protected time on early release days). These data discussions will focus on CFAs (Common Formative Assessments). Hire 2 more instructional coaches one to support with reading intervention and ELA the other to support with Math and new teachers 	\$244,257.00	Yes
1.3	MLL	 Work with Regional MLL Program Manager to ensure all MLL students receive designated EL instruction 4 times/week without losing access to core content and classes are recommended to be structured by proficiency levels Provide Professional Development on Designated MLL support - lesson delivery/planning, language objectives, assessment, metacognition, oral language development, progress monitoring. Provide more designated ELD time through master schedule Hire an Instructional Coach who will specifically oversee reading intervention, MLL supports, and ELD PD for all teachers on staff 		
1.4	Academic Program (Master Scheduling)	Continue to create a master schedule that is equitable and provides students with access to all core content and opportunities for enrichment/arts		

Action #	Title	Description	Total Funds	Contributing
		 Embed math and reading intervention in our schedule for middle school students specifically Have a student-centered academic program, student schedule, and master schedule that takes into consideration academic needs and interests Ensure Master Schedule supports learning opportunities that lead to post-secondary pathway exploration and early college high school. 		
1.5	College & Career Readiness (Early College HS, A-G Readiness, Grading for Equity)	 Ensure that all students have access to at least 3 college courses within their high school pathways Offer courses like senior seminar to assist exiting scholars with postsecondary planning and transitions Ensure Master Schedule supports learning opportunities that lead to post-secondary pathway exploration and early college high school. Provide in-person summer school options for students needing credit recovery Ensure scholars are given opportunities as early as possible to be/remain A-G eligible 	\$66,950.00	Yes
1.6	Black Excellence	 Continue to strengthen our Black Student Union (BSU) and provide materials Start a Black Family Advisory Council to get input on our school community Conduct field trips for our BSU students to Historically Black Colleges and Universities 		

Action #	Title	Description	Total Funds	Contributing
1.7	Personnel	To implement and support the actions in goal 1, we will hire the following staff: College and Career Pathway Specialist Dean of Instruction Dean of Students Instructional Assistant Instructional Coach ELD Teacher PE Teacher	\$743,057.00	Yes
1.8	Title I	We will use Title I funds to support the following roles that will provide additional services to students: Instructional Coach College and Career Pathway Specialist Instructional Assistant	\$253,823.00	No
1.9	Title III	We will use Title III funds to for ELD Professional Development and updating ELD curriculum.	\$10,634.00	No

Goal Analysis [2022-23]

An analysis of how this goal was carried out in the previous year.

A description of any substantive differences in planned actions and actual implementation of these actions.

There were no substantive differences in planned actions. We are pleased with the opportunities that we have been able to provide to our team in regards to professional development and community building. Over the course of this year, we have been able to offer both in-person and virtual training opportunities for all of our team members. Our focus this year has been wellness and social-emotional learning and Grading for Equity while transitioning. Our school is very pleased with the growth we have been able to achieve despite the challenges of COVID that every site continues to face. We started of this year down 11 teachers and have since hired 8 leaving us with 3 vacancies. Over half of our teachers were given the opportunity to experiment with their gradebooks to make grades and learning more equitable for all students that attend our school. Our site has seen so much growth in regards to courses completed and student success. This work started a couple years ago with the reading of "Grading for Equity". We hope to continue to see a growing rate of success and inform people of the possibility to grade to the standards and ensure that students are learning.

An explanation of material differences between Budgeted Expenditures and Estimated Actual Expenditures and/or Planned Percentages of Improved Services and Estimated Actual Percentages of Improved Services.

There were not any material differences between budgeted and actual expenditures. As our site continues to grow we are committed to ensuring that our team members receive continuing education in their own field of study. In the next three years we hope to be able to provide all of our staff with the opportunity to attend training in both Leading for Equity and Standards Institute. We recognize that these trainings have not been built into our budget for the next couple of years, but feel that it is vital to the growth if not only academic programs but also to our team members' professional trajectories. We also hope to get our staff trained in implementing a "House System" that will continue to strengthen our culture on campus.

An explanation of how effective the specific actions were in making progress toward the goal.

Our actions, together, provided the means to partially meet our goal of all "scholars meaningfully engaged in rigorous, standards-aligned, culturally responsive academic programming". We provided multiple curriculum materials to meet the varied needs of our students. We renewed classroom libraries with culturally representative books, and infused technology for seamless curriculum delivery. Implementing varied materials enabled us to fully realize academic content, provide full access to CCSS and ELD materials for English Learners, and ensure all students engaged with standards aligned materials.

Ensuring effective staff also ensures student learning. Team members engaged in professional learning to optimize the curriculum materials noted above as well as designated and integrated ELD, anti-racism, wellness and resilience, and AP training. Whether we were in-person or virtual, we were able to meet our professional development actions.

The COVID-19 pandemic disrupted schedules. We planned to implement Action 1 in conjunction with adopting an NGSS aligned science curriculum. Providing training and intervention via content areas for English Learners has proven to be very successful.

Staffing was difficult this year. We planned to hire Instructional Assistants, Mental Health Therapists, provide time for cycles of inquiry, and MTSS team members. A national staffing shortage exists and we were not immune from that. We met our staffing actions with limited success. Consequently, we plan to focus on temporary hires, partner with education organizations, increase technology enhanced instruction and provide virtual targeted tutoring.

Last, our actions to partner with nearby community colleges and other educational organizations support graduation and college/career attainment.

A description of any changes made to the planned goal, metrics, desired outcomes, or actions for the coming year that resulted from reflections on prior practice.

This goal and its expected outcomes have not been changed. Some metrics have been adjusted to align with what is on the CA School Dashboard and CDE DataQuest. The metrics to measure student's annual growth (iReady and/or DIBELS and/or NWEA MAP) have been adjusted to align with CA State Board of Education verified data list under AB 1505. Some actions have been consolidated to help improve accessibility.

A report of the Total Estimated Actual Expenditures for last year's actions may be found in the Annual Update Table. A report of the Estimated Actual Percentages of Improved Services for last year's actions may be found in the Contributing Actions Annual Update Table.

Goals and Actions

Goal

Goal #	Description
2	We will cultivate communities that foster inclusive, joyful, and safe learning environments

An explanation of why the LEA has developed this goal.

This goal reflects our focus on building positive school climates and cultures so all students can thrive. This goal is aligned with Aspire's mission and vision of promoting inclusivity and disrupting systems that have historically oppressed marginalized communities. To work towards this goal, we will implement actions that reduce our suspension, expulsion and chronic absenteeism rate. We will also focus our efforts to promote student sense of safety and connectedness, engagement as well as parent involvement.

This goal and its associated metrics and actions will ensure our progress towards the following LCFF Priorities:

- Priority 1: Basic Services
- Priority 3: Parent Involvement
- Priority 5: Pupil Engagement
- Priority 6: School Climate
- Priority 7: Course Access
- Priority 8: Student Outcomes

Measuring and Reporting Results

Metric	Baseline	Year 1 Outcome	Year 2 Outcome	Year 3 Outcome	Desired Outcome for 2023–24
Student Sense of Safety and School Connectedness as a Percentage (Aspire Student Survey)	20-21 Aspire Student Survey Responses: • 66% of students feel safe • 55% of students feel	2021-2022 Aspire Student Survey • 55% of students feel safe • 52% of students feel	2022-2023 Aspire Student Survey • School Safety: 53% responded favorably		100% of students feel safe 100% of students feel a sense of belonging at school

Metric	Baseline	Year 1 Outcome	Year 2 Outcome	Year 3 Outcome	Desired Outcome for 2023–24
	a sense of belonging at school	a sense of belonging at school	 Sense of belonging: 33% responded favorably 		
Student Suspension Rates as a Percentage (CA School Dashboard)	2019-2020 Suspension Rate (CA School Dashboard) No data reported due to Covid-19 pandemic and suspension of reporting of state indicators	2020-2021 No data reported due to Covid-19 and distance learning	2021-2022 Suspension Rate (CA School Dashboard) • All Students: 11.9% • African American/Bla ck: 28.1% • Hispanic/Lati nx: 8.2% • English Learners: 9.3% • Socioeconom ically Disadvantag ed: 14.5% • Students with Disabilities: 11.5%		Suspension rate of 4.5% or lower with a decline of at least 0.3% from the previous year
Chronic Absenteeism Rate as a Percentage (CA School Dashboard)	All: 5.1% African American: 4.2% English Learners: 1.4% Latinx: 6.7%	2020-2021 Chronic Absenteeism Rate (CDE DataQuest; data not reported on CA School Dashboard)	2021-2022 Chronic Absenteeism Rate (CA School Dashboard) • All: 33.1%		5% or less chronic absenteeism

Metric	Baseline	Year 1 Outcome	Year 2 Outcome	Year 3 Outcome	Desired Outcome for 2023–24
	SPED: 5.3% (19-20 CA School Dashboard)	 All: African American/Bla ck: Hispanic/Lati nx: English Learners: Socioeconom ically disadvantage d: Students with Disabilities: 	 African American/Bla ck: 41.9% Hispanic/Lati nx: 31.5% English Learners: 28.3% Socioeconom ically disadvantage d: 36.3% Students with Disabilities: 39.7% 		
Efforts we make to seek parent input on making decisions (Aspire Family Survey)	49_% of parents responded Strongly Agree or Agree to the family survey question "1 am encouraged to share my opinion and feedback in the school decision making process." (20-21 Aspire Student & Family Surveys)	"1 am encouraged to share my opinion and feedback in the school decision making process."	22-23 Aspire Family Survey of parents responded strongly agree or agree. "I am encouraged to share my opinion and feedback in the school decision making process."		90% of parents will respond Strongly Agree or Agree to the family survey question "1 am encouraged to share my opinion and feedback in the school decision making process."
How we will promote parental participation in programs for EL, Low-Income, and Foster Youth	Maintain or increase the number of opportunities for parent engagement and participation in	Monthly opportunities for parent engagement and participation in programs for students	Monthly opportunities for parent engagement and participation in programs for students		50% of our parents engage and participated in programs for students with special needs,

Metric	Baseline	Year 1 Outcome	Year 2 Outcome	Year 3 Outcome	Desired Outcome for 2023–24
How we will promote parental participation in programs for students with special needs? (LCFF Priority 3)	programs for students with special needs, English Learners, Low-Income, and Foster Youth. (20-21 Aspire Student & Family Surveys)	with special needs, English Learners, Low-Income, and Foster Youth. (20-21 Aspire Student & Family Surveys)	with special needs, English Learners, Low-Income, and Foster Youth.		English Learners, Low-Income, and Foster Youth.
5.a: School Attendance Rate	2019-2020 96.6%	2020-2021 95.9%	2021-2022 88.1%		Attain an attendance rate 97%
5.c&d: Middle and High School Drop Out Rate	1 (19-20 CA School Dashboard)	7 (20-21 CA School Dashboard)	21-22 (CDE DataQuest) 1 dropout		100 % of students will graduate
6.b: Pupil Expulsion Rates	0 (19-20 CALPADS)	0 (20-21 CALPADS)	21-22 Expulsion Rates 0 expulsions		No expulsions
6.d: Surveys of parents to measure safety and school connectedness	74% of parents feel connected to their child's school 85% of parents feel the school provides a safe place (20-21 Aspire Family Survey)	71% of parents feel connected to their child's school 80% of parents feel the school provides a safe place (21-22 Aspire Family Survey)	22-23 Aspire Family Survey • Family engagement: 12% responded favorably • 58% responded favorably		90% of parents feel connected to their child's school 90% of parents feel the school provides a safe place

Metric	Baseline	Year 1 Outcome	Year 2 Outcome	Year 3 Outcome	Desired Outcome for 2023–24
			"The school provides a safe environment for my child(ren)"		
1 .c: School Facilities in Good Repair	The school facility is in good condition overall (19-20 CA School Dashboard)	The school facility is in good condition overall (20-21 CA School Dashboard)	21-22 School facilities is in good condition		The school facility is in good condition overall
7 Broad course of study	100% of students, including EL, Low-income, Foster Youth, and students with special needs were offered a broad course of study including ELA, math, science, social science PE, and art/music (19-20 CA School Dashboard)	100% of students, including EL, Low-income, Foster Youth, and students with special needs were offered a broad course of study including ELA, math, science, social science PE, and art/music (20-21 CA School Dashboard)	100% of students, including EL, Low-income, Foster Youth, and students with special needs were offered a broad course of study including ELA, math, science, social science PE, and art/music		100% of students, including EL, Low-income, Foster Youth, and students with special needs were offered a broad course of study including ELA, math, science, social science PE, and art/music

Actions

Action #	Title	Description	Total Funds	Contributing
2.1	MTSS	 Continue MTSS team meetings that reinforce learning on creating systems to look at multiple data sources to progress monitor universal program, additional supports, and intensified supports. 		

Action #	Title	Description	Total Funds	Contributing
		 Provide professional development on MTSS to school. Work with regional academic teammates (Directors/Program managers) to co-facilitate PD based on topics Create a house system that uphold and aligns with our MTSS framework 		
2.2	Attendance	 Ensure attendance team reviews attendance data weekly. During data reviews, focus on looking at attendance rates specifically for ELs, Mckinney-Vento, Foster Youth, and low-income students. Increase family communication when students are absent (including personal communication for every absence, and conducting home visits for students with chronic absenteeism) School-wide attendance incentive programs (perfect attendance certificates, grade level attendance competitions) Engage families in continued learning and awareness of school wide attendance protocols, incentives and programs, such as McKinney-Vento, the difference between Chronic Absenteeism and Truancy, the impact of attendance on learning outcomes, etc. 		
2.3	SEL	 MTSS Universal Programs / Practices: Provide curriculum materials and resources for teachers Antiracist practices / MTSS: Provide time for teachers/teams to review SEL data from Panorama, and modify SEL units through a data-informed perspective 		

Action #	Title	Description	Total Funds	Contributing
		Antiracist / Restorative Culture: Start student leadership clubs: service crew, environment crew, safety crew, den meetings *cross grade level groups		
2.4	Family and Community Engagement & Outreach	 Create a Black and LatinX Parent Coalition group Continue to hold "Lunch with a Loved One" Inviting families to eat lunch with their scholars Hold monthly SSC/ELAC meetings where each meeting includes student performances, food, child care, translation, and door prizes 		
2.5	Restorative Practices & Increasing time in Class	 Continue using PBIS System/Merit Point System/Live School to reinforce school-wide expectations and provide student incentives for positive culture behaviors Review discipline data (incidents, referrals, suspensions) monthly to look for school-wide trends and create plans to support universal program Provide staff training on how to input "loss of instructional minutes" in OnCourse Conduct regular learning walks/fidelity checks on school-wide I PBIS and restorative practices Provide school-wide Professional Development on CPI and de-escalation techniques Get entire staff trained on deescalation strategies and techniques 		

Action #	Title	Description	Total Funds	Contributing
2.6	Classrooms, Facilities, and Student Physical Spaces	In accordance with the Williams Act Requirements regarding facilities, do quarterly facilities walkthroughs with building manager using the Facility Inspection Tool (FIT) School Ratings are at least "Good".		
2.7	Personnel	To implement and support the actions in goal 2, we will hire the following staff: Campus Monitors Campus Operations Manager Mental Health Therapist Office Assistant	\$526,136.00	Yes

Goal Analysis [2022-23]

An analysis of how this goal was carried out in the previous year.

A description of any substantive differences in planned actions and actual implementation of these actions.

Covid caused unprecedented circumstances that prohibited in-person gatherings. We have since then still adhere to the minor restricts still put in place becuase of it. Priority 6 has been our greatest focus as we have returned from COVID and welcome an entirely new leadership team. Accordingly, we increased one-to-one counseling, expanded our SST programming, and provided software resources, Suite 360, for on-going learning of self regulation. In the second half of the year we began to refocus on PBIS and School Climate. Our admin team and a few teachers will be attending a summer training to implement a "House System" next school year that will continue to foster a joyful learning environment for all stakeholders especially our students.

An explanation of material differences between Budgeted Expenditures and Estimated Actual Expenditures and/or Planned Percentages of Improved Services and Estimated Actual Percentages of Improved Services.

There were material differences between budgeted and actual expenditures. Our school hired a Manager of School Systems & Student Services. We pivoted to hire two Dean of Students opposed to hire an AP. We hired a Behavior Technician to support in uplifting and supporting our school culture as well. Additionally, we experienced difficult staffing issues, most notably with substitute teachers. We were able to partner with a few outside organizations to help us meet our needs with Substitutes and other supporting teammates. There were several situations in which we needed to reach out to our own teachers for coverage during the PREP times (stipends were given accordingly).

An explanation of how effective the specific actions were in making progress toward the goal.

Our actions, together, support goal 2, to cultivate communities that foster inclusive, joyful, and safe learning environments. Although some key metrics indicate trends in the wrong direction, we believe that our concerted efforts in the area of school culture have helped to mitigate and minimize the disruptive and traumatic effects of the COVID-19 pandemic within the school context.

Among our most successful efforts has been the procurement of a fully staffed SEL Team. We were able to hire a Social Worker, Mental Health Therapist and a Manager of Students Supports. The Student Success Team's focus has been to rebuild our social emotional programming in a time of extremely high need. Their supports were targeted at students with Tier 2 and Tier 3 needs. Together and in close partnership with the rest of the staff, these professionals have delivered hundreds of 1:1 counseling sessions to students and have responded to dozens of mental health crises, including self-harm events and suicidality.

We have seen similarly undesirable trends in data related to students' sense of safety and belonging, to families' sense of school safety and degree of inclusivity, and to current-year suspension rates, all of which are a significant cause for concern.

However we did deliver in providing multiple curriculum materials to meet the varied needs of our students. We renewed our online science curriculum, Amplify, our ELA curriculum of Engage NY, Eureka and CPM for our math offerings, as well as Eng 3D for our MLL learners. Furthermore, we assessed our students using I-Ready, Map, and SBAC to ensure all of our students are on track to meet Schoolwide Learner outcomes and assist with real-time interventions.

A description of any changes made to the planned goal, metrics, desired outcomes, or actions for the coming year that resulted from reflections on prior practice.

This goal and its expected outcomes have not been changed. Some metrics have been adjusted to align with what is on the CA School Dashboard and CDE DataQuest. Some actions have been consolidated to help improve accessibility.

A report of the Total Estimated Actual Expenditures for last year's actions may be found in the Annual Update Table. A report of tl Estimated Actual Percentages of Improved Services for last year's actions may be found in the Contributing Actions Annual Upda Table.	he ite

Goals and Actions

Goal

Goal #	Description
3	We will ensure all scholars have access to a team of diverse, effective, and thriving professionals who are developed and
	supported to show up their best and enact culturally responsive and anti¬racist practices.

An explanation of why the LEA has developed this goal.

At Aspire, we know that investing in our teammates is critical to achieving Aspire's mission and vision of providing a rigorous and joyful academic experience for all students. This goal was developed to ensure the continuous development of our teammates so that they can provide a high quality education to all students. To achieve this goal, our actions will focus on developing teachers and site leaders through the Aspire Student Learning Framework and the Transformational Leader Framework. We will also continue our practice of regular feedback through individualized professional learning plans.

This goal and its associated metrics and actions will ensure our progress towards the following LCFF Priorities:

- Priority 1: Basic Services
- Priority 2: Implementation of State Standards
- Priority 4: Student Achievement
- Priority 6: School Climate
- Priority 7: Course Access
- Priority 8: Student Outcomes

Measuring and Reporting Results

Metric	Baseline	Year 1 Outcome	Year 2 Outcome	Year 3 Outcome	Desired Outcome for 2023–24
Teacher Credentials	29 Teachers with Full Credentials 3 without Full Credentials	95% of teachers are fully credentialed 38 Teachers with Full Credentials 2 without Full Credentials	2021-2022 SARC Information will be updated after CDE updates SARC		All Teachers will have full credentials

Metric	Baseline	Year 1 Outcome	Year 2 Outcome	Year 3 Outcome	Desired Outcome for 2023–24
	0 Teachers teaching outside of the area of competence		teacher credentialing information		
6.e Teacher Sense of Safety and School Connectedness as a Percentage	57% of teachers feel prepared to facilitate accelerated learning, which requires consistently delivering grade-level materials and filing in only the most critical gaps in student knowledge. (20-21 Aspire Teammate Survey)	41% of teachers feel prepared to facilitate accelerated learning, which requires consistently delivering grade-level materials and filing in only the most critical gaps in student knowledge. (21-22 Aspire Teammate Survey)	22-23 Aspire Teammate Survey • 63% of teachers responded favorably "How confident are you that you can help the most struggling students learn?"		80% of teachers feel equipped to accelerate learning.
6.e Teacher Sense of Safety and School Connectedness as a Percentage	48% Aspire's professional development & coaching from peers/supervisors have tangibly changed my practice in instructing Black Scholars (20-21 Aspire Teammate Survey)	62% Aspire's professional development & coaching from peers/supervisors have tangibly changed my practice (21-22 Aspire Teammate Survey)	22-23 Aspire Teammate Survey • 50% of teachers responded favorably "How useful do you find the feedback you receive on your teaching?"		80% of teachers feel they can provide the appropriate instruction for students of color.

Metric	Baseline	Year 1 Outcome	Year 2 Outcome	Year 3 Outcome	Desired Outcome for 2023–24

Actions

Action #	Title	Description	Total Funds	Contributing
3.1	Regular Coaching (using ASLF & TLF)	 Ensure all teachers receive coaching and feedback sessions every 2 weeks (using the Aspire Student Learning Framework and TeachBoost) All teachers 1-2 goals around the Aspire Student Learning Framework (ex. Essential Content) in their Professional Learning Plan School leadership team members create goals using the Transformational Leadership Framework (TLF) and have mid-year and end of year coaching conversation with principals 		
3.2	Culturally Responsive Teaching (CRT) Professional Development	 Quarterly professional development on how to integrate Culturally Responsive Teaching Practices Instructional Rounds focused on CRT strategies 		
3.3	Teammate Retention	 Quarterly staff input sessions on school culture/climate Provide Quarterly choice time for teachers All teammates write one wellness goal during their Professional Learning Plan Hiring and retention bonuses to attract and retain high quality and credentialed staff 	\$55,645.00	

Action #	Title	Description	Total Funds	Contributing
3.4	Affinity Groups	 Ensure all teammates have ability to attend regional affinity groups Start/continue affinity groups at school sites 		
3.5	Pipeline Development	- During Professional Learning Plan (PLP) meetings, all teammates will set stretch goals to develop them for their future career goals and receive support/development in those areas (which may include release time for observations, tests, etc.)		
3.6	Teacher Credentialing	- In accordance with the Williams Act Requirements regarding teacher credentialing, set up monthly check-in meetings with any teachers misaligned and support them toward getting their credentials/requirements.		

Goal Analysis [2022-23]

An analysis of how this goal was carried out in the previous year.

A description of any substantive differences in planned actions and actual implementation of these actions.

Several trainings were provided in person and via Zoom which provided a means to continue with professional development, professional learning plans, and coaching. We were able to implement planned actions with no substantive differences in costs for Actions 1-5.

An explanation of material differences between Budgeted Expenditures and Estimated Actual Expenditures and/or Planned Percentages of Improved Services and Estimated Actual Percentages of Improved Services.

We started the year down 11 teachers. To help lighten the load on our staff members we worked very hard to gain any support through our partnership with Scoot to get coverage when it was available. This has been such a big help for making sure that we could get through this year without overwhelming our staff. We were able to reallocate funds to support this and as a result, there were no substantive differences between budgeted and estimated actual expenditures.

An explanation of how effective the specific actions were in making progress toward the goal.

We maintained focus on the Aspire Student Learning Framework and using CV Affinity Groups to support collegiality. Our teachers maintained a credential rate of 100% and reported an increased sense of safety and school connectedness

A description of any changes made to the planned goal, metrics, desired outcomes, or actions for the coming year that resulted from reflections on prior practice.

This goal and its expected outcomes have not been changed. Some metrics have been adjusted to align with what is on the CA School Dashboard and CDE DataQuest. Some actions have been consolidated to help improve accessibility.

A report of the Total Estimated Actual Expenditures for last year's actions may be found in the Annual Update Table. A report of the Estimated Actual Percentages of Improved Services for last year's actions may be found in the Contributing Actions Annual Update Table.

Increased or Improved Services for Foster Youth, English Learners, and Low-Income Students [2023-24]

Projected LCFF Supplemental and/or Concentration Grants	Projected Additional LCFF Concentration Grant (15 percent)
1,627,510	\$137,242

Required Percentage to Increase or Improve Services for the LCAP Year

Projected Percentage to Increase or Improve Services for the Coming School Year		LCFF Carryover — Dollar	Total Percentage to Increase or Improve Services for the Coming School Year
19.42%	0.00%	\$0.00	19.42%

The Budgeted Expenditures for Actions identified as Contributing may be found in the Contributing Actions Table.

Required Descriptions

For each action being provided to an entire school, or across the entire school district or county office of education (COE), an explanation of (1) how the needs of foster youth, English learners, and low-income students were considered first, and (2) how these actions are effective in meeting the goals for these students.

Unduplicated funds will be principally directed to low-income and English Learners, the majority of our student body. The student body is 68.57% unduplicated students, therefore the needs of English learners and low-income students comprise the needs of the majority of our students and represent the focus of our actions. The funds will be effective in increasing and improving the level of academic support and interventions, professional development, data analysis, SEL supports, and continue to build our robust MTSS system. We will use funds to hire and maintain personnel that oversee programs to increase and improve the support systems students receive.

The Actions highlighted in this year's LCAP are being provided on a school-wide basis and we expect that all students will benefit from the implementation of supports and interventions, PD, support from additional personnel, and the continued implementation and focus on SEL and learning strategies and interventions for our Multi Language Learners.

A description of how services for foster youth, English learners, and low-income students are being increased or improved by the percentage required.

The minimum proportionality percentage by which services for unduplicated pupils must be increased or improved as compared to the services provided to all pupils is 18.92%. This proportionality percentage will be met through a combination of targeting the increased LCFF funds towards supports that target unduplicated pupils. Each goal's intent is to focus our services toward our unduplicated pupils as we believe centering our work on our students who represent historically marginalized populations will benefit all students. These services are highlighted by principally directing our actions toward our unduplicated populations, which include improving and increasing our intervention and acceleration services, increasing staff to support SEL and well-being, improving our MTSS and PBIS programs, and improving the services provided by our APs, Ed Specialists, Instructional Assistants, Counselors, and Intervention specialists. In addition, Aspire will increase the amount and rigor of the EL professional development provided to teachers enabling all staff to increase their ability to provide a rigorous, culturally relevant, and ELD standards aligned curriculum.

A description of the plan for how the additional concentration grant add-on funding identified above will be used to increase the number of staff providing direct services to students at schools that have a high concentration (above 55 percent) of foster youth, English learners, and low-income students, as applicable.

As noted above, our plan to increase personnel for mental health services and for academic intervention will directly support our students who have increased academic social emotional and academic needs and adverse childhood experiences. This additional staffing will allow us to focus our efforts on students who are learning English, come from a low income household or who are foster youth. In addition we will utilize MTSS structures and systems to improve the quality of supports to students who exhibit high needs.

Staff-to-student ratios by type of school and concentration of unduplicated students	Schools with a student concentration of 55 percent or less	Schools with a student concentration of greater than 55 percent
Staff-to-student ratio of classified staff providing direct services to students	N/A - single school LEA	N/A - single school LEA
Staff-to-student ratio of certificated staff providing direct services to students	N/A - single school LEA	N/A - single school LEA

2023-24 Total Expenditures Table

Totals	LCFF Funds	Other State Funds	Local Funds	Federal Funds	Total Funds	Total Personnel	Total Non- personnel
Totals	\$1,743,395.00			\$264,457.00	\$2,007,852.00	\$1,578,661.00	\$429,191.00

Goal	Action #	Action Title	Student Group(s)	LCFF Funds	Other State Funds	Local Funds	Federal Funds	Total Funds
1	1.1	Curriculum	English Learners Foster Youth Low Income	\$107,350.00				\$107,350.00
1	1.2	Instruction	English Learners Foster Youth Low Income	\$244,257.00				\$244,257.00
1	1.3	MLL						
1	1.4	Academic Program (Master Scheduling)						
1	1.5	College & Career Readiness (Early College HS, A-G Readiness, Grading for Equity)	English Learners Foster Youth Low Income	\$66,950.00				\$66,950.00
1	1.6	Black Excellence						
1	1.7	Personnel	English Learners Foster Youth Low Income	\$743,057.00				\$743,057.00
1	1.8	Title I	All				\$253,823.00	\$253,823.00
1	1.9	Title III	All				\$10,634.00	\$10,634.00
2	2.1	MTSS						
2	2.2	Attendance						
2	2.3	SEL						
2	2.4	Family and Community						

Goal	Action #	Action Title	Student Group(s)	LCFF Funds	Other State Funds	Local Funds	Federal Funds	Total Funds
		Engagement & Outreach						
2	2.5	Restorative Practices & Increasing time in Class						
2	2.6	Classrooms, Facilities, and Student Physical Spaces						
2	2.7	Personnel	English Learners Foster Youth Low Income	\$526,136.00				\$526,136.00
3	3.1	Regular Coaching (using ASLF & TLF)						
3	3.2	Culturally Responsive Teaching (CRT) Professional Development						
3	3.3	Teammate Retention	English Learners Foster Youth Low Income	\$55,645.00				\$55,645.00
3	3.4	Affinity Groups						
3	3.5	Pipeline Development						
3	3.6	Teacher Credentialing						

2023-24 Contributing Actions Table

1. Projected LCFF Base Grant	2. Projected LCFF Supplemental and/or Concentration Grants	3. Projected Percentage to Increase or Improve Services for the Coming School Year (2 divided by 1)	LCFF Carryover — Percentage (Percentage from Prior Year)	Total Percentage to Increase or Improve Services for the Coming School Year (3 + Carryover	4. Total Planned Contributing Expenditures (LCFF Funds)	5. Total Planned Percentage of Improved Services (%)	Planned Percentage to Increase or Improve Services for the Coming School Year (4 divided by 1, plus 5)	Totals by Type	Total LCFF Funds
8,379,076	1,627,510	19.42%	0.00%	19.42%	\$1,687,750.00	0.00%	20.14 %	Total:	\$1,687,750.00
								LEA-wide Total:	\$1,687,750.00
								Limited Total:	\$0.00
								Schoolwide	\$0.00

Goal	Action #	Action Title	Contributing to Increased or Improved Services?	Scope	Unduplicated Student Group(s)	Location	Planned Expenditures for Contributing Actions (LCFF Funds)	Planned Percentage of Improved Services (%)
1	1.1	Curriculum	Yes	LEA-wide	English Learners Foster Youth Low Income	All Schools	\$107,350.00	
1	1.2	Instruction	Yes	LEA-wide	English Learners Foster Youth Low Income	All Schools	\$244,257.00	
1	1.5	College & Career Readiness (Early College HS, A-G Readiness, Grading for Equity)	Yes	LEA-wide	English Learners Foster Youth Low Income	All Schools	\$66,950.00	
1	1.7	Personnel	Yes	LEA-wide	English Learners Foster Youth Low Income	All Schools	\$743,057.00	
2	2.7	Personnel	Yes	LEA-wide	English Learners Foster Youth Low Income	All Schools	\$526,136.00	
3	3.3	Teammate Retention			English Learners Foster Youth Low Income	All Schools	\$55,645.00	

Total:

2022-23 Annual Update Table

Totals	Last Year's Total Planned Expenditures (Total Funds)	Total Estimated Expenditures (Total Funds)
Totals	\$1,670,000.00	\$1,670,000.00

Last Year's Goal #	Last Year's Action #	Prior Action/Service Title	Contributed to Increased or Improved Services?	Last Year's Planned Expenditures (Total Funds)	Estimated Actual Expenditures (Input Total Funds)
1	1.1	Personnel - Hire supporting roles: • Additional Instructional Coaches (Humanities and mathematics) • Instructional Assistants	Yes		
1	1.2	Instructional Program	Yes		
1	1.3	Curricular Resources	Yes		
1	1.4	Academic Program	Yes	\$90,000.00	\$90,000
1	1.5	Site-Based Professional Development	Yes		
1	1.6	Personnel	Yes	\$881,000.00	\$881,000.00
2	2.1	Hire supporting roles:	Yes		

Last Year's Goal #	Last Year's Action #	Prior Action/Service Title	Contributed to Increased or Improved Services?	Last Year's Planned Expenditures (Total Funds)	Estimated Actual Expenditures (Input Total Funds)
		Behavior Technician			
2	2.2	Continue development of our Multi- Tiered Systems of Support program	Yes		
2	2.3	Attendance Matters Initiative	Yes		
2	2.4	Peer Mentorship Program	Yes		
2	2.5	Community Engagement	Yes		
2	2.6	Restorative Practice (RP) Program [Justice and Guidance (JAG) Program]	Yes		
2	2.7	Positive Behavioral Intervention and Supports (PBIS)	Yes		
2	2.8	Student Life (School Climate)	Yes		
2	2.9	Outdoor Athletics Complex	Yes		
2	2.10	Personnel	Yes	\$679,000.00	\$679,000.00
3	3.1	Continue to hire only highly qualified teachers / Induction	Yes		
3	3.2	Leadership Development: Observation & Feedback Cycle	Yes		

Last Year's Goal #	Last Year's Action #	Prior Action/Service Title	Contributed to Increased or Improved Services?	Last Year's Planned Expenditures (Total Funds)	Estimated Actual Expenditures (Input Total Funds)
3	3.3	Professional Development	Yes		
3	3.4	Site-Based Equity Working Group	Yes		
3	3.5	Personnel	Yes	\$20,000.00	\$20,000.00

2022-23 Contributing Actions Annual Update Table

6. Estimated LCFF Supplemental and/or Concentration Grants (Input Dollar Amount)	4. Total Planned Contributing Expenditures (LCFF Funds)	7. Total Estimated Expenditures for Contributing Actions (LCFF Funds)	Difference Between Planned and Estimated Expenditures for Contributing Actions (Subtract 7 from 4)	5. Total Planned Percentage of Improved Services (%)	8. Total Estimated Percentage of Improved Services (%)	Difference Between Planned and Estimated Percentage of Improved Services (Subtract 5 from 8)
\$1,504,067	\$1,670,000.00	\$1,670,000.00	\$0.00	0.00%	0.00%	0.00%

Last Year's Goal#	Last Year's Action #	Prior Action/Service Title	Contributing to Increased or Improved Services?	Last Year's Planned Expenditures for Contributing Actions (LCFF Funds)	Estimated Actual Expenditures for Contributing Actions (Input LCFF Funds)	Planned Percentage of Improved Services	Estimated Actual Percentage of Improved Services (Input Percentage)
1	1.1	Personnel - Hire supporting roles: • Additional Instructional Coaches (Humanities and mathematics) • Instructional Assistants	Yes				
1	1.2	Instructional Program	Yes				
1	1.3	Curricular Resources	Yes				
1	1.4	Academic Program	Yes	\$90,000.00	\$90,000.00	0.00%	0.00%
1	1.5	Site-Based Professional Development	Yes				
1	1.6	Personnel	Yes	\$881,000.00	\$881,000.00	0.00%	0.00%
2	2.1	Hire supporting roles: • Additional Dean of Students	Yes				

Last Year's Goal #	Last Year's Action #	Prior Action/Service Title	Contributing to Increased or Improved Services?	Last Year's Planned Expenditures for Contributing Actions (LCFF Funds)	Estimated Actual Expenditures for Contributing Actions (Input LCFF Funds)	Planned Percentage of Improved Services	Estimated Actual Percentage of Improved Services (Input Percentage)
		Manager of School Systems & Student ServicesBehavior Technician					
2	2.2	Continue development of our Multi-Tiered Systems of Support program	Yes				
2	2.3	Attendance Matters Initiative	Yes				
2	2.4	Peer Mentorship Program	Yes				
2	2.5	Community Engagement	Yes				
2	2.6	Restorative Practice (RP) Program [Justice and Guidance (JAG) Program]	Yes				
2	2.7	Positive Behavioral Intervention and Supports (PBIS)	Yes				
2	2.8	Student Life (School Climate)	Yes				
2	2.9	Outdoor Athletics Complex	Yes				
2	2.10	Personnel	Yes	\$679,000.00	\$679,000.00	0.00%	0.00%
3	3.1	Continue to hire only highly qualified teachers / Induction	Yes				
3	3.2	Leadership Development: Observation & Feedback Cycle	Yes				
3	3.3	Professional Development	Yes				

Last Year's Goal #	Last Year's Action #	Prior Action/Service Title	Contributing to Increased or Improved Services?	Last Year's Planned Expenditures for Contributing Actions (LCFF Funds)	Estimated Actual Expenditures for Contributing Actions (Input LCFF Funds)	Planned Percentage of Improved Services	Estimated Actual Percentage of Improved Services (Input Percentage)
3	3.4	Site-Based Equity Working Group	Yes				
3	3.5	Personnel	Yes	\$20,000.00	\$20,000.00	0.00%	0.00%

2022-23 LCFF Carryover Table

4	9. Estimated Actual LCFF Base Grant Input Dollar Amount)	6. Estimated Actual LCFF Supplemental and/or Concentration Grants	LCFF Carryover — Percentage (Percentage from Prior Year)	10. Total Percentage to Increase or Improve Services for the Current School Year (6 divided by 9 + Carryover %)	7. Total Estimated Actual Expenditures for Contributing Actions (LCFF Funds)	8. Total Estimated Actual Percentage of Improved Services (%)	11. Estimated Actual Percentage of Increased or Improved Services (7 divided by 9, plus 8)	12. LCFF Carryover — Dollar Amount (Subtract 11 from 10 and multiply by 9)	13. LCFF Carryover — Percentage (12 divided by 9)
	\$7,418,883	\$1,504,067	0.00%	20.27%	\$1,670,000.00	0.00%	22.51%	\$0.00	0.00%

Instructions

Plan Summary

Engaging Educational Partners

Goals and Actions

Increased or Improved Services for Foster Youth, English Learners, and Low-Income Students

For additional questions or technical assistance related to the completion of the Local Control and Accountability Plan (LCAP) template, please contact the local county office of education (COE), or the California Department of Education's (CDE's) Local Agency Systems Support Office, by phone at 916-319-0809 or by email at lcff@cde.ca.gov.

Introduction and Instructions

The Local Control Funding Formula (LCFF) requires local educational agencies (LEAs) to engage their local educational partners in an annual planning process to evaluate their progress within eight state priority areas encompassing all statutory metrics (COEs have 10 state priorities). LEAs document the results of this planning process in the LCAP using the template adopted by the State Board of Education.

The LCAP development process serves three distinct, but related functions:

- Comprehensive Strategic Planning: The process of developing and annually updating the LCAP supports comprehensive strategic planning (California Education Code [EC] Section 52064[e][1]). Strategic planning that is comprehensive connects budgetary decisions to teaching and learning performance data. LEAs should continually evaluate the hard choices they make about the use of limited resources to meet student and community needs to ensure opportunities and outcomes are improved for all students.
- Meaningful Engagement of Educational Partners: The LCAP development process should result in an LCAP that reflects decisions made through meaningful engagement (EC Section 52064[e][1]). Local educational partners possess valuable perspectives and insights about an LEA's programs and services. Effective strategic planning will incorporate these perspectives and insights in order to identify potential goals and actions to be included in the LCAP.
- Accountability and Compliance: The LCAP serves an important accountability function because aspects of the LCAP template require LEAs to show that they have complied with various requirements specified in the LCFF statutes and regulations, most notably:
 - o Demonstrating that LEAs are increasing or improving services for foster youth, English learners, and low-income students in proportion to the amount of additional funding those students generate under LCFF (*EC* Section 52064[b][4-6]).
 - Establishing goals, supported by actions and related expenditures, that address the statutory priority areas and statutory metrics (EC sections 52064[b][1] and [2]).
 - o Annually reviewing and updating the LCAP to reflect progress toward the goals (EC Section 52064[b][7]).

The LCAP template, like each LEA's final adopted LCAP, is a document, not a process. LEAs must use the template to memorialize the outcome of their LCAP development process, which should: (a) reflect comprehensive strategic planning (b) through meaningful engagement with educational partners that (c) meets legal requirements, as reflected in the final adopted LCAP. The sections included within the LCAP template do not and cannot reflect the full development process, just as the LCAP template itself is not intended as a tool for engaging educational partners.

If a county superintendent of schools has jurisdiction over a single school district, the county board of education and the governing board of the school district may adopt and file for review and approval a single LCAP consistent with the requirements in *EC* sections 52060, 52062, 52066, 52068, and 52070. The LCAP must clearly articulate to which entity's budget (school district or county superintendent of schools) all budgeted and actual expenditures are aligned.

The revised LCAP template for the 2021–22, 2022–23, and 2023–24 school years reflects statutory changes made through Assembly Bill 1840 (Committee on Budget), Chapter 243, Statutes of 2018. These statutory changes enhance transparency regarding expenditures on actions included in the LCAP, including actions that contribute to meeting the requirement to increase or improve services for foster youth, English learners, and low-income students, and to streamline the information presented within the LCAP to make adopted LCAPs more accessible for educational partners and the public.

At its most basic, the adopted LCAP should attempt to distill not just what the LEA is doing for students in transitional kindergarten through grade twelve (TK–12), but also allow educational partners to understand why, and whether those strategies are leading to improved opportunities and outcomes for students. LEAs are strongly encouraged to use language and a level of detail in their adopted LCAPs intended to be meaningful and accessible for the LEA's diverse educational partners and the broader public.

In developing and finalizing the LCAP for adoption, LEAs are encouraged to keep the following overarching frame at the forefront of the strategic planning and educational partner engagement functions:

Given present performance across the state priorities and on indicators in the California School Dashboard (Dashboard), how is the LEA using its budgetary resources to respond to TK–12 student and community needs, and address any performance gaps, including by meeting its obligation to increase or improve services for foster youth, English learners, and low-income students?

LEAs are encouraged to focus on a set of metrics and actions that the LEA believes, based on input gathered from educational partners, research, and experience, will have the biggest impact on behalf of its TK–12 students.

These instructions address the requirements for each section of the LCAP, but may include information about effective practices when developing the LCAP and completing the LCAP itself. Additionally, information is included at the beginning of each section emphasizing the purpose that each section serves.

Plan Summary Purpose

A well-developed Plan Summary section provides a meaningful context for the LCAP. This section provides information about an LEA's community as well as relevant information about student needs and performance. In order to provide a meaningful context for the rest of the LCAP, the content of this section should be clearly and meaningfully related to the content included in the subsequent sections of the LCAP.

Requirements and Instructions

General Information – Briefly describe the LEA, its schools, and its students in grades TK–12, as applicable to the LEA. For example, information about an LEA in terms of geography, enrollment, or employment, the number and size of specific schools, recent community challenges, and other such information as an LEA wishes to include can enable a reader to more fully understand an LEA's LCAP.

Reflections: Successes – Based on a review of performance on the state indicators and local performance indicators included in the Dashboard, progress toward LCAP goals, local self-assessment tools, input from educational partners, and any other information, what progress is the LEA most proud of and how does the LEA plan to maintain or build upon that success? This may include identifying specific examples of how past increases or improvements in services for foster youth, English learners, and low-income students have led to improved performance for these students.

Reflections: Identified Need – Referring to the Dashboard, identify: (a) any state indicator for which overall performance was in the "Red" or "Orange" performance category or any local indicator where the LEA received a "Not Met" or "Not Met for Two or More Years" rating AND (b) any state indicator for which performance for any student group was two or more performance levels below the "all student" performance. What steps is the LEA planning to take to address these areas of low performance and performance gaps? An LEA that is required to include a goal to address one or more consistently low-performing student groups or low-performing schools must identify that it is required to include this goal and must also identify the applicable student group(s) and/or school(s). Other needs may be identified using locally collected data including data collected to inform the self-reflection tools and reporting local indicators on the Dashboard.

LCAP Highlights – Identify and briefly summarize the key features of this year's LCAP.

Comprehensive Support and Improvement – An LEA with a school or schools identified for comprehensive support and improvement (CSI) under the Every Student Succeeds Act must respond to the following prompts:

- Schools Identified: Identify the schools within the LEA that have been identified for CSI.
- **Support for Identified Schools**: Describe how the LEA has or will support the identified schools in developing CSI plans that included a school-level needs assessment, evidence-based interventions, and the identification of any resource inequities to be addressed through the implementation of the CSI plan.
- **Monitoring and Evaluating Effectiveness**: Describe how the LEA will monitor and evaluate the implementation and effectiveness of the CSI plan to support student and school improvement.

Engaging Educational Partners

Purpose

Significant and purposeful engagement of parents, students, educators, and other educational partners, including those representing the student groups identified by LCFF, is critical to the development of the LCAP and the budget process. Consistent with statute, such engagement should support comprehensive strategic planning, accountability, and improvement across the state priorities and locally identified priorities (*EC* Section 52064[e][1]). Engagement of educational partners is an ongoing, annual process.

This section is designed to reflect how the engagement of educational partners influenced the decisions reflected in the adopted LCAP. The goal is to allow educational partners that participated in the LCAP development process and the broader public understand how the LEA engaged educational partners and the impact of that engagement. LEAs are encouraged to keep this goal in the forefront when completing this section.

Statute and regulations specify the educational partners that school districts and COEs must consult when developing the LCAP: teachers, principals, administrators, other school personnel, local bargaining units of the LEA, parents, and students. Before adopting the LCAP, school districts and COEs must share it with the Parent Advisory Committee and, if applicable, to its English Learner Parent Advisory Committee. The superintendent is required by statute to respond in writing to the comments received from these committees. School districts and COEs must also consult with the special education local plan area administrator(s) when developing the LCAP.

Statute requires charter schools to consult with teachers, principals, administrators, other school personnel, parents, and students in developing the LCAP. The LCAP should also be shared with, and LEAs should request input from, schoolsite-level advisory groups, as applicable (e.g., schoolsite councils, English Learner Advisory Councils, student advisory groups, etc.), to facilitate alignment between schoolsite and district-level goals and actions.

Information and resources that support effective engagement, define student consultation, and provide the requirements for advisory group composition, can be found under Resources on the following web page of the CDE's website: https://www.cde.ca.gov/re/lc/.

Requirements and Instructions

Below is an excerpt from the 2018–19 *Guide for Annual Audits of K–12 Local Education Agencies and State Compliance Reporting*, which is provided to highlight the legal requirements for engagement of educational partners in the LCAP development process:

Local Control and Accountability Plan:

For county offices of education and school districts only, verify the LEA:

- a) Presented the local control and accountability plan to the parent advisory committee in accordance with Education Code section 52062(a)(1) or 52068(a)(1), as appropriate.
- b) If applicable, presented the local control and accountability plan to the English learner parent advisory committee, in accordance with Education Code section 52062(a)(2) or 52068(a)(2), as appropriate.

- c) Notified members of the public of the opportunity to submit comments regarding specific actions and expenditures proposed to be included in the local control and accountability plan in accordance with Education Code section 52062(a)(3) or 52068(a)(3), as appropriate.
- d) Held at least one public hearing in accordance with Education Code section 52062(b)(1) or 52068(b)(1), as appropriate.
- e) Adopted the local control and accountability plan in a public meeting in accordance with Education Code section 52062(b)(2) or 52068(b)(2), as appropriate.

Prompt 1: "A summary of the process used to engage educational partners and how this engagement was considered before finalizing the LCAP."

Describe the engagement process used by the LEA to involve educational partners in the development of the LCAP, including, at a minimum, describing how the LEA met its obligation to consult with all statutorily required educational partners as applicable to the type of LEA. A sufficient response to this prompt must include general information about the timeline of the process and meetings or other engagement strategies with educational partners. A response may also include information about an LEA's philosophical approach to engaging its educational partners.

Prompt 2: "A summary of the feedback provided by specific educational partners."

Describe and summarize the feedback provided by specific educational partners. A sufficient response to this prompt will indicate ideas, trends, or inputs that emerged from an analysis of the feedback received from educational partners.

Prompt 3: "A description of the aspects of the LCAP that were influenced by specific input from educational partners."

A sufficient response to this prompt will provide educational partners and the public with clear, specific information about how the engagement process influenced the development of the LCAP. The response must describe aspects of the LCAP that were influenced by or developed in response to the educational partner feedback described in response to Prompt 2. This may include a description of how the LEA prioritized requests of educational partners within the context of the budgetary resources available or otherwise prioritized areas of focus within the LCAP. For the purposes of this prompt, "aspects" of an LCAP that may have been influenced by educational partner input can include, but are not necessarily limited to:

- Inclusion of a goal or decision to pursue a Focus Goal (as described below)
- Inclusion of metrics other than the statutorily required metrics
- Determination of the desired outcome on one or more metrics
- Inclusion of performance by one or more student groups in the Measuring and Reporting Results subsection
- Inclusion of action(s) or a group of actions
- Elimination of action(s) or group of actions
- Changes to the level of proposed expenditures for one or more actions

- Inclusion of action(s) as contributing to increased or improved services for unduplicated services
- Determination of effectiveness of the specific actions to achieve the goal
- Determination of material differences in expenditures
- Determination of changes made to a goal for the ensuing LCAP year based on the annual update process
- Determination of challenges or successes in the implementation of actions

Goals and Actions

Purpose

Well-developed goals will clearly communicate to educational partners what the LEA plans to accomplish, what the LEA plans to do in order to accomplish the goal, and how the LEA will know when it has accomplished the goal. A goal statement, associated metrics and expected outcomes, and the actions included in the goal should be in alignment. The explanation for why the LEA included a goal is an opportunity for LEAs to clearly communicate to educational partners and the public why, among the various strengths and areas for improvement highlighted by performance data and strategies and actions that could be pursued, the LEA decided to pursue this goal, and the related metrics, expected outcomes, actions, and expenditures.

A well-developed goal can be focused on the performance relative to a metric or metrics for all students, a specific student group(s), narrowing performance gaps, or implementing programs or strategies expected to impact outcomes. LEAs should assess the performance of their student groups when developing goals and the related actions to achieve such goals.

Requirements and Instructions

LEAs should prioritize the goals, specific actions, and related expenditures included within the LCAP within one or more state priorities. LEAs should consider performance on the state and local indicators, including their locally collected and reported data for the local indicators that are included in the Dashboard in determining whether and how to prioritize its goals within the LCAP.

In order to support prioritization of goals, the LCAP template provides LEAs with the option of developing three different kinds of goals:

- Focus Goal: A Focus Goal is relatively more concentrated in scope and may focus on a fewer number of metrics to measure improvement. A Focus
 Goal statement will be time bound and make clear how the goal is to be measured.
- Broad Goal: A Broad Goal is relatively less concentrated in its scope and may focus on improving performance across a wide range of metrics.
- Maintenance of Progress Goal: A Maintenance of Progress Goal includes actions that may be ongoing without significant changes and allows an LEA to track performance on any metrics not addressed in the other goals of the LCAP.

At a minimum, the LCAP must address all LCFF priorities and associated metrics.

Focus Goal(s)

Goal Description: The description provided for a Focus Goal must be specific, measurable, and time bound. An LEA develops a Focus Goal to address areas of need that may require or benefit from a more specific and data intensive approach. The Focus Goal can explicitly reference the metric(s) by which achievement of the goal will be measured and the time frame according to which the LEA expects to achieve the goal.

Explanation of why the LEA has developed this goal: Explain why the LEA has chosen to prioritize this goal. An explanation must be based on Dashboard data or other locally collected data. LEAs must describe how the LEA identified this goal for focused attention, including relevant consultation with educational partners. LEAs are encouraged to promote transparency and understanding around the decision to pursue a focus goal.

Broad Goal

Goal Description: Describe what the LEA plans to achieve through the actions included in the goal. The description of a broad goal will be clearly aligned with the expected measurable outcomes included for the goal. The goal description organizes the actions and expected outcomes in a cohesive and consistent manner. A goal description is specific enough to be measurable in either quantitative or qualitative terms. A broad goal is not as specific as a focus goal. While it is specific enough to be measurable, there are many different metrics for measuring progress toward the goal.

Explanation of why the LEA has developed this goal: Explain why the LEA developed this goal and how the actions and metrics grouped together will help achieve the goal.

Maintenance of Progress Goal

Goal Description: Describe how the LEA intends to maintain the progress made in the LCFF State Priorities not addressed by the other goals in the LCAP. Use this type of goal to address the state priorities and applicable metrics not addressed within the other goals in the LCAP. The state priorities and metrics to be addressed in this section are those for which the LEA, in consultation with educational partners, has determined to maintain actions and monitor progress while focusing implementation efforts on the actions covered by other goals in the LCAP.

Explanation of why the LEA has developed this goal: Explain how the actions will sustain the progress exemplified by the related metrics.

Required Goals

In general, LEAs have flexibility in determining what goals to include in the LCAP and what those goals will address; however, beginning with the development of the 2022–23 LCAP, LEAs that meet certain criteria are required to include a specific goal in their LCAP.

Consistently low-performing student group(s) criteria: An LEA is eligible for Differentiated Assistance for three or more consecutive years based on the performance of the same student group or groups in the Dashboard. A list of the LEAs required to include a goal in the LCAP based on student group performance, and the student group(s) that lead to identification, may be found on the CDE's Local Control Funding Formula web page at https://www.cde.ca.gov/fg/aa/lc/.

• Consistently low-performing student group(s) goal requirement: An LEA meeting the consistently low-performing student group(s) criteria must include a goal in its LCAP focused on improving the performance of the student group or groups that led to the LEA's eligibility for Differentiated 2023-24 Local Control and Accountability Plan for Aspire Langston Hughes Academy

Page 57 of 72

Assistance. This goal must include metrics, outcomes, actions, and expenditures specific to addressing the needs of, and improving outcomes for, this student group or groups. An LEA required to address multiple student groups is not required to have a goal to address each student group; however, each student group must be specifically addressed in the goal. This requirement may not be met by combining this required goal with another goal.

- **Goal Description:** Describe the outcomes the LEA plans to achieve to address the needs of, and improve outcomes for, the student group or groups that led to the LEA's eligibility for Differentiated Assistance.
- Explanation of why the LEA has developed this goal: Explain why the LEA is required to develop this goal, including identifying the student group(s) that lead to the LEA being required to develop this goal, how the actions and associated metrics included in this goal differ from previous efforts to improve outcomes for the student group(s), and why the LEA believes the actions, metrics, and expenditures included in this goal will help achieve the outcomes identified in the goal description.

Low-performing school(s) criteria: The following criteria only applies to a school district or COE with two or more schools; it does not apply to a single-school district. A school district or COE has one or more schools that, for two consecutive years, received the two lowest performance levels on all but one of the state indicators for which the school(s) receive performance levels in the Dashboard and the performance of the "All Students" student group for the LEA is at least one performance level higher in all of those indicators. A list of the LEAs required to include a goal in the LCAP based on school performance, and the school(s) that lead to identification, may be found on the CDE's Local Control Funding Formula web page at https://www.cde.ca.gov/fg/aa/lc/.

- Low-performing school(s) goal requirement: A school district or COE meeting the low-performing school(s) criteria must include a goal in its LCAP focusing on addressing the disparities in performance between the school(s) and the LEA as a whole. This goal must include metrics, outcomes, actions, and expenditures specific to addressing the needs of, and improving outcomes for, the students enrolled at the low-performing school or schools. An LEA required to address multiple schools is not required to have a goal to address each school; however, each school must be specifically addressed in the goal. This requirement may not be met by combining this goal with another goal.
- **Goal Description:** Describe what outcomes the LEA plans to achieve to address the disparities in performance between the students enrolled at the low-performing school(s) and the students enrolled at the LEA as a whole.
- Explanation of why the LEA has developed this goal: Explain why the LEA is required to develop this goal, including identifying the schools(s) that lead to the LEA being required to develop this goal; how the actions and associated metrics included in this goal differ from previous efforts to improve outcomes for the school(s); and why the LEA believes the actions, metrics, and expenditures included in this goal will help achieve the outcomes for students enrolled at the low-performing school or schools identified in the goal description.

Measuring and Reporting Results:

For each LCAP year, identify the metric(s) that the LEA will use to track progress toward the expected outcomes. LEAs are encouraged to identify metrics for specific student groups, as appropriate, including expected outcomes that would reflect narrowing of any existing performance gaps.

Include in the baseline column the most recent data associated with this metric available at the time of adoption of the LCAP for the first year of the three-year plan. LEAs may use data as reported on the 2019 Dashboard for the baseline of a metric only if that data represents the most recent available (e.g., high school graduation rate).

Using the most recent data available may involve reviewing data the LEA is preparing for submission to the California Longitudinal Pupil Achievement Data System (CALPADS) or data that the LEA has recently submitted to CALPADS. Because final 2020–21 outcomes on some metrics may not be computable at the time the 2021–24 LCAP is adopted (e.g., graduation rate, suspension rate), the most recent data available may include a point in time calculation taken each year on the same date for comparability purposes.

The baseline data shall remain unchanged throughout the three-year LCAP.

Complete the table as follows:

- Metric: Indicate how progress is being measured using a metric.
- Baseline: Enter the baseline when completing the LCAP for 2021–22. As described above, the baseline is the most recent data
 associated with a metric. Indicate the school year to which the data applies, consistent with the instructions above.
- **Year 1 Outcome**: When completing the LCAP for 2022–23, enter the most recent data available. Indicate the school year to which the data applies, consistent with the instructions above.
- Year 2 Outcome: When completing the LCAP for 2023–24, enter the most recent data available. Indicate the school year to which the data applies, consistent with the instructions above.
- Year 3 Outcome: When completing the LCAP for 2024–25, enter the most recent data available. Indicate the school year to which the
 data applies, consistent with the instructions above. The 2024–25 LCAP will be the first year in the next three-year cycle. Completing
 this column will be part of the Annual Update for that year.
- **Desired Outcome for 2023–24**: When completing the first year of the LCAP, enter the desired outcome for the relevant metric the LEA expects to achieve by the end of the 2023–24 LCAP year.

Timeline for completing the "Measuring and Reporting Results" part of the Goal.

Metric	Baseline	Year 1 Outcome	Year 2 Outcome	Year 3 Outcome	Desired Outcome for Year 3 (2023–24)
Enter information in this box when completing the LCAP for 2021–22 .	Enter information in this box when completing the LCAP for 2021–22 .	Enter information in this box when completing the LCAP for 2022–23 . Leave blank until then.	Enter information in this box when completing the LCAP for 2023–24 . Leave blank until then.	Enter information in this box when completing the LCAP for 2024–25 . Leave blank until then.	Enter information in this box when completing the LCAP for 2021–22 or when adding a new metric.

The metrics may be quantitative or qualitative; but at minimum, an LEA's LCAP must include goals that are measured using all of the applicable metrics for the related state priorities, in each LCAP year as applicable to the type of LEA. To the extent a state priority does not specify one or more metrics (e.g., implementation of state academic content and performance standards), the LEA must identify a metric to use within the LCAP. For these state priorities, LEAs are encouraged to use metrics based on or reported through the relevant self-reflection tool for local indicators within the Dashboard.

Actions: Enter the action number. Provide a short title for the action. This title will also appear in the action tables. Provide a description of the action. Enter the total amount of expenditures associated with this action. Budgeted expenditures from specific fund sources will be provided in the summary tables. Indicate whether the action contributes to meeting the increase or improved services requirement as described in the Increased or Improved Services section using a "Y" for Yes or an "N" for No. (**Note:** for each such action offered on an LEA-wide or schoolwide basis, the LEA will need to provide additional information in the Increased or Improved Summary Section to address the requirements in *California Code of Regulations*, Title 5 [5 *CCR*] Section 15496(b) in the Increased or Improved Services Section of the LCAP).

Actions for English Learners: School districts, COEs, and charter schools that have a numerically significant English learner student subgroup must include specific actions in the LCAP related to, at a minimum, the language acquisition programs, as defined in *EC* Section 306, provided to students and professional development activities specific to English learners.

Actions for Foster Youth: School districts, COEs, and charter schools that have a numerically significant Foster Youth student subgroup are encouraged to include specific actions in the LCAP designed to meet needs specific to Foster Youth students.

Goal Analysis:

Enter the LCAP Year.

Using actual annual measurable outcome data, including data from the Dashboard, analyze whether the planned actions were effective in achieving the goal. Respond to the prompts as instructed.

- Describe the overall implementation of the actions to achieve the articulated goal. Include a discussion of relevant challenges and successes experienced with the implementation process. This must include any instance where the LEA did not implement a planned action or implemented a planned action in a manner that differs substantively from how it was described in the adopted LCAP.
- Explain material differences between Budgeted Expenditures and Estimated Actual Expenditures and between the Planned
 Percentages of Improved Services and Estimated Actual Percentages of Improved Services, as applicable. Minor variances in
 expenditures or percentages do not need to be addressed, and a dollar-for-dollar accounting is not required.
- Describe the effectiveness of the specific actions to achieve the articulated goal as measured by the LEA. In some cases, not all actions in a goal will be intended to improve performance on all of the metrics associated with the goal. When responding to this prompt, LEAs may assess the effectiveness of a single action or group of actions within the goal in the context of performance on a single metric or group of specific metrics within the goal that are applicable to the action(s). Grouping actions with metrics will allow for more robust analysis of whether the strategy the LEA is using to impact a specified set of metrics is working and increase transparency for educational partners. LEAs are encouraged to use such an approach when goals include multiple actions and metrics that are not closely associated.
- Describe any changes made to this goal, expected outcomes, metrics, or actions to achieve this goal as a result of this analysis and analysis of the data provided in the Dashboard or other local data, as applicable.

Increased or Improved Services for Foster Youth, English Learners, and Low-Income Students

Purpose

A well-written Increased or Improved Services section provides educational partners with a comprehensive description, within a single dedicated section, of how an LEA plans to increase or improve services for its unduplicated students in grades TK–12 as compared to all students in grades TK–12, as applicable, and how LEA-wide or schoolwide actions identified for this purpose meet regulatory requirements. Descriptions provided should include sufficient detail yet be sufficiently succinct to promote a broader understanding of educational partners to facilitate their ability to provide input. An LEA's description in this section must align with the actions included in the Goals and Actions section as contributing.

Requirements and Instructions

Projected LCFF Supplemental and/or Concentration Grants: Specify the amount of LCFF supplemental and concentration grant funds the LEA estimates it will receive in the coming year based on the number and concentration of low income, foster youth, and English learner students.

Projected Additional LCFF Concentration Grant (15 percent): Specify the amount of additional LCFF concentration grant add-on funding, as described in *EC* Section 42238.02, that the LEA estimates it will receive in the coming year.

Projected Percentage to Increase or Improve Services for the Coming School Year: Specify the estimated percentage by which services for unduplicated pupils must be increased or improved as compared to the services provided to all students in the LCAP year as calculated pursuant to 5 CCR Section 15496(a)(7).

LCFF Carryover — **Percentage:** Specify the LCFF Carryover — Percentage identified in the LCFF Carryover Table. If a carryover percentage is not identified in the LCFF Carryover Table, specify a percentage of zero (0.00%).

LCFF Carryover — **Dollar:** Specify the LCFF Carryover — Dollar amount identified in the LCFF Carryover Table. If a carryover amount is not identified in the LCFF Carryover Table, specify an amount of zero (\$0).

Total Percentage to Increase or Improve Services for the Coming School Year: Add the Projected Percentage to Increase or Improve Services for the Coming School Year and the Proportional LCFF Required Carryover Percentage and specify the percentage. This is the LEAs percentage by which services for unduplicated pupils must be increased or improved as compared to the services provided to all students in the LCAP year, as calculated pursuant to 5 *CCR* Section 15496(a)(7).

Required Descriptions:

For each action being provided to an entire school, or across the entire school district or COE, an explanation of (1) how the needs of foster youth, English learners, and low-income students were considered first, and (2) how these actions are effective in meeting the goals for these students.

For each action included in the Goals and Actions section as contributing to the increased or improved services requirement for unduplicated pupils and provided on an LEA-wide or schoolwide basis, the LEA must include an explanation consistent with 5 *CCR* Section 15496(b). For any such actions continued into the 2021–24 LCAP from the 2017–2020 LCAP, the LEA must determine whether or not the action was effective as expected, and this determination must reflect evidence of outcome data or actual implementation to date.

Principally Directed and Effective: An LEA demonstrates how an action is principally directed towards and effective in meeting the LEA's goals for unduplicated students when the LEA explains how:

- It considers the needs, conditions, or circumstances of its unduplicated pupils;
- The action, or aspect(s) of the action (including, for example, its design, content, methods, or location), is based on these considerations; and
- The action is intended to help achieve an expected measurable outcome of the associated goal.

As such, the response provided in this section may rely on a needs assessment of unduplicated students.

Conclusory statements that a service will help achieve an expected outcome for the goal, without an explicit connection or further explanation as to how, are not sufficient. Further, simply stating that an LEA has a high enrollment percentage of a specific student group or groups does not meet the increase or improve services standard because enrolling students is not the same as serving students.

For example, if an LEA determines that low-income students have a significantly lower attendance rate than the attendance rate for all students, it might justify LEA-wide or schoolwide actions to address this area of need in the following way:

After assessing the needs, conditions, and circumstances of our low-income students, we learned that the attendance rate of our low-income students is 7 percent lower than the attendance rate for all students. (Needs, Conditions, Circumstances [Principally Directed])

In order to address this condition of our low-income students, we will develop and implement a new attendance program that is designed to address some of the major causes of absenteeism, including lack of reliable transportation and food, as well as a school climate that does not emphasize the importance of attendance. Goal N, Actions X, Y, and Z provide additional transportation and nutritional resources as well as a districtwide educational campaign on the benefits of high attendance rates. (Contributing Action[s])

These actions are being provided on an LEA-wide basis and we expect/hope that all students with less than a 100 percent attendance rate will benefit. However, because of the significantly lower attendance rate of low-income students, and because the actions meet needs most associated with the chronic stresses and experiences of a socio-economically disadvantaged status, we expect that the attendance rate for our low-income students will increase significantly more than the average attendance rate of all other students. (Measurable Outcomes [Effective In])

COEs and Charter Schools: Describe how actions included as contributing to meeting the increased or improved services requirement on an LEA-wide basis are principally directed to and effective in meeting its goals for unduplicated pupils in the state and any local priorities as described above. In the case of COEs and charter schools, schoolwide and LEA-wide are considered to be synonymous.

For School Districts Only:

Actions Provided on an LEA-Wide Basis:

Unduplicated Percentage > 55 percent: For school districts with an unduplicated pupil percentage of 55 percent or more, describe how these actions are principally directed to and effective in meeting its goals for unduplicated pupils in the state and any local priorities as described above.

Unduplicated Percentage < 55 percent: For school districts with an unduplicated pupil percentage of less than 55 percent, describe how these actions are principally directed to and effective in meeting its goals for unduplicated pupils in the state and any local priorities. Also describe how the actions **are the most effective use of the funds** to meet these goals for its unduplicated pupils. Provide the basis for this determination, including any alternatives considered, supporting research, experience, or educational theory.

Actions Provided on a Schoolwide Basis:

School Districts must identify in the description those actions being funded and provided on a schoolwide basis, and include the required description supporting the use of the funds on a schoolwide basis.

For schools with 40 percent or more enrollment of unduplicated pupils: Describe how these actions are principally directed to and effective in meeting its goals for its unduplicated pupils in the state and any local priorities.

For school districts expending funds on a schoolwide basis at a school with less than 40 percent enrollment of unduplicated pupils: Describe how these actions are principally directed to and how the actions are the most effective use of the funds to meet its goals for foster youth, English learners, and low-income students in the state and any local priorities.

A description of how services for foster youth, English learners, and low-income students are being increased or improved by the percentage required.

Consistent with the requirements of 5 *CCR* Section 15496, describe how services provided for unduplicated pupils are increased or improved by at least the percentage calculated as compared to the services provided for all students in the LCAP year. To improve services means to grow services in quality and to increase services means to grow services in quantity. Services are increased or improved by those actions in the LCAP that are included in the Goals and Actions section as contributing to the increased or improved services requirement, whether they are provided on an LEA-wide or schoolwide basis or provided on a limited basis to unduplicated students. A limited action is an action that only serves foster youth, English learners, and/or low-income students. This description must address how these action(s) are expected to result in the required proportional increase or improvement in services for unduplicated pupils as compared to the services the LEA provides to all students for the relevant LCAP year.

For any action contributing to meeting the increased or improved services requirement that is associated with a Planned Percentage of Improved Services in the Contributing Summary Table rather than an expenditure of LCFF funds, describe the methodology that was used to determine the contribution of the action towards the proportional percentage. See the instructions for determining the Planned Percentage of Improved Services for information on calculating the Percentage of Improved Services.

A description of the plan for how the additional concentration grant add-on funding identified above will be used to increase the number of staff providing direct services to students at schools that have a high concentration (above 55 percent) of foster youth, English learners, and low-income students, as applicable.

An LEA that receives the additional concentration grant add-on described in *EC* Section 42238.02 is required to demonstrate how it is using these funds to increase the number of staff who provide direct services to students at schools with an enrollment of unduplicated students that is greater than 55 percent as compared to the number of staff who provide direct services to students at schools with an enrollment of unduplicated students that is equal to or less than 55 percent. The staff who provide direct services to students must be certificated staff and/or classified staff employed by the LEA; classified staff includes custodial staff.

Provide the following descriptions, as applicable to the LEA:

An LEA that does not receive a concentration grant or the concentration grant add-on must indicate that a response to this prompt is not applicable.

Identify the goal and action numbers of the actions in the LCAP that the LEA is implementing to meet the requirement to increase the number of staff who provide direct services to students at schools with an enrollment of unduplicated students that is greater than 55 percent.

An LEA that does not have comparison schools from which to describe how it is using the concentration grant add-on funds, such as an LEA that only has schools with an enrollment of unduplicated students that is greater than 55 percent, must describe how it is using the funds to increase the number of credentialed staff, classified staff, or both, including custodial staff, who provide direct services to students at selected schools and the criteria used to determine which schools require additional staffing support.

In the event that an additional concentration grant add-on is not sufficient to increase staff providing direct services to students at a school with an enrollment of unduplicated students that is greater than 55 percent, the LEA must describe how it is using the funds to retain staff providing direct services to students at a school with an enrollment of unduplicated students that is greater than 55 percent.

Complete the table as follows:

- Provide the staff-to-student ratio of classified staff providing direct services to students with a concentration of unduplicated students that is 55 percent or less and the staff-to-student ratio of classified staff providing direct services to students at schools with a concentration of unduplicated students that is greater than 55 percent, as applicable to the LEA. The LEA may group its schools by grade span (Elementary, Middle/Junior High, and High Schools), as applicable to the LEA. The staff-to-student ratio must be based on the number of full time equivalent (FTE) staff and the number of enrolled students as counted on the first Wednesday in October of each year.
- Provide the staff-to-student ratio of certificated staff providing direct services to students at schools with a concentration of unduplicated students that is 55 percent or less and the staff-to-student ratio of certificated staff providing direct services to students at schools with a concentration of unduplicated students that is greater than 55 percent, as applicable to the LEA. The LEA may group its schools by grade span (Elementary, Middle/Junior High, and High Schools), as applicable to the LEA. The staff-to-student ratio must be based on the number of FTE staff and the number of enrolled students as counted on the first Wednesday in October of each year.

Action Tables

Complete the Data Entry Table for each action in the LCAP. The information entered into this table will automatically populate the other Action Tables. Information is only entered into the Data Entry Table, the Annual Update Table, the Contributing Actions Annual Update Table, and the LCFF Carryover Table. With the exception of the Data Entry Table, the word "input" has been added to column headers to aid in identifying the column(s) where information will be entered. Information is not entered on the remaining Action tables.

The following tables are required to be included as part of the LCAP adopted by the local governing board or governing body:

• Table 1: Total Planned Expenditures Table (for the coming LCAP Year)

- Table 2: Contributing Actions Table (for the coming LCAP Year)
- Table 3: Annual Update Table (for the current LCAP Year)
- Table 4: Contributing Actions Annual Update Table (for the current LCAP Year)
- Table 5: LCFF Carryover Table (for the current LCAP Year)

Note: The coming LCAP Year is the year that is being planned for, while the current LCAP year is the current year of implementation. For example, when developing the 2022–23 LCAP, 2022–23 will be the coming LCAP Year and 2021–22 will be the current LCAP Year.

Data Entry Table

The Data Entry Table may be included in the LCAP as adopted by the local governing board or governing body, but is not required to be included. In the Data Entry Table, input the following information for each action in the LCAP for that applicable LCAP year:

- LCAP Year: Identify the applicable LCAP Year.
- 1. Projected LCFF Base Grant: Provide the total amount of LCFF funding the LEA estimates it will receive for the coming school year, excluding the supplemental and concentration grants and the add-ons for the Targeted Instructional Improvement Grant Program and the Home to School Transportation Program, pursuant to 5 CCR Section 15496(a)(8).
 - See *EC* sections 2574 (for COEs) and 42238.02 (for school districts and charter schools), as applicable, for LCFF apportionment calculations.
- 2. Projected LCFF Supplemental and/or Concentration Grants: Provide the total amount of LCFF supplemental and concentration
 grants the LEA estimates it will receive on the basis of the number and concentration of unduplicated students for the coming school
 year.
- 3. Projected Percentage to Increase or Improve Services for the Coming School Year: This percentage will not be entered; it is calculated based on the Projected LCFF Base Grant and the Projected LCFF Supplemental and/or Concentration Grants, pursuant to 5 CCR Section 15496(a)(8). This is the percentage by which services for unduplicated pupils must be increased or improved as compared to the services provided to all students in the coming LCAP year.
- **LCFF Carryover Percentage:** Specify the LCFF Carryover Percentage identified in the LCFF Carryover Table from the prior LCAP year. If a carryover percentage is not identified in the LCFF Carryover Table, specify a percentage of zero (0.00%).
- Total Percentage to Increase or Improve Services for the Coming School Year: This percentage will not be entered; it is calculated based on the Projected Percentage to Increase or Improve Services for the Coming School Year and the LCFF Carryover —

Percentage. This is the percentage by which the LEA must increase or improve services for unduplicated pupils as compared to the services provided to all students in the coming LCAP year.

- Goal #: Enter the LCAP Goal number for the action.
- Action #: Enter the action's number as indicated in the LCAP Goal.
- Action Title: Provide a title of the action.
- **Student Group(s)**: Indicate the student group or groups who will be the primary beneficiary of the action by entering "All," or by entering a specific student group or groups.
- Contributing to Increased or Improved Services?: Type "Yes" if the action is included as contributing to meeting the increased or improved services; OR, type "No" if the action is **not** included as contributing to meeting the increased or improved services.
- If "Yes" is entered into the Contributing column, then complete the following columns:
 - Scope: The scope of an action may be LEA-wide (i.e., districtwide, countywide, or charterwide), schoolwide, or limited. An action that is LEA-wide in scope upgrades the entire educational program of the LEA. An action that is schoolwide in scope upgrades the entire educational program of a single school. An action that is limited in its scope is an action that serves only one or more unduplicated student groups.
 - Unduplicated Student Group(s): Regardless of scope, contributing actions serve one or more unduplicated student groups.
 Indicate one or more unduplicated student groups for whom services are being increased or improved as compared to what all students receive.
 - Location: Identify the location where the action will be provided. If the action is provided to all schools within the LEA, the LEA must indicate "All Schools." If the action is provided to specific schools within the LEA or specific grade spans only, the LEA must enter "Specific Schools" or "Specific Grade Spans." Identify the individual school or a subset of schools or grade spans (e.g., all high schools or grades transitional kindergarten through grade five), as appropriate.
- **Time Span**: Enter "ongoing" if the action will be implemented for an indeterminate period of time. Otherwise, indicate the span of time for which the action will be implemented. For example, an LEA might enter "1 Year," or "2 Years," or "6 Months."
- Total Personnel: Enter the total amount of personnel expenditures utilized to implement this action.
- **Total Non-Personnel**: This amount will be automatically calculated based on information provided in the Total Personnel column and the Total Funds column.

- **LCFF Funds**: Enter the total amount of LCFF funds utilized to implement this action, if any. LCFF funds include all funds that make up an LEA's total LCFF target (i.e., base grant, grade span adjustment, supplemental grant, concentration grant, Targeted Instructional Improvement Block Grant, and Home-To-School Transportation).
 - Note: For an action to contribute towards meeting the increased or improved services requirement it must include some
 measure of LCFF funding. The action may also include funding from other sources, however the extent to which an action
 contributes to meeting the increased or improved services requirement is based on the LCFF funding being used to implement
 the action.
- Other State Funds: Enter the total amount of Other State Funds utilized to implement this action, if any.
- Local Funds: Enter the total amount of Local Funds utilized to implement this action, if any.
- Federal Funds: Enter the total amount of Federal Funds utilized to implement this action, if any.
- Total Funds: This amount is automatically calculated based on amounts entered in the previous four columns.
- Planned Percentage of Improved Services: For any action identified as contributing, being provided on a Limited basis to unduplicated students, and that does not have funding associated with the action, enter the planned quality improvement anticipated for the action as a percentage rounded to the nearest hundredth (0.00%). A limited action is an action that only serves foster youth, English learners, and/or low-income students.
 - As noted in the instructions for the Increased or Improved Services section, when identifying a Planned Percentage of Improved Services, the LEA must describe the methodology that it used to determine the contribution of the action towards the proportional percentage. The percentage of improved services for an action corresponds to the amount of LCFF funding that the LEA estimates it would expend to implement the action if it were funded.
 - For example, an LEA determines that there is a need to analyze data to ensure that instructional aides and expanded learning providers know what targeted supports to provide to students who are foster youth. The LEA could implement this action by hiring additional staff to collect and analyze data and to coordinate supports for students, which the LEA estimates would cost \$165,000. Instead, the LEA chooses to utilize a portion of existing staff time to analyze data relating to students who are foster youth. This analysis will then be shared with site principals who will use the data to coordinate services provided by instructional assistants and expanded learning providers to target support to students. In this example, the LEA would divide the estimated cost of \$165,000 by the amount of LCFF Funding identified in the Data Entry Table and then convert the quotient to a percentage. This percentage is the Planned Percentage of Improved Service for the action.

Contributing Actions Table

As noted above, information will not be entered in the Contributing Actions Table; however, the 'Contributing to Increased or Improved Services?' column will need to be checked to ensure that only actions with a "Yes" are displaying. If actions with a "No" are displayed or if actions that are contributing are not displaying in the column, use the drop-down menu in the column header to filter only the "Yes" responses.

Annual Update Table

In the Annual Update Table, provide the following information for each action in the LCAP for the relevant LCAP year:

• Estimated Actual Expenditures: Enter the total estimated actual expenditures to implement this action, if any.

Contributing Actions Annual Update Table

In the Contributing Actions Annual Update Table, check the 'Contributing to Increased or Improved Services?' column to ensure that only actions with a "Yes" are displaying. If actions with a "No" are displayed or if actions that are contributing are not displaying in the column, use the drop-down menu in the column header to filter only the "Yes" responses. Provide the following information for each contributing action in the LCAP for the relevant LCAP year:

- 6. Estimated Actual LCFF Supplemental and/or Concentration Grants: Provide the total amount of LCFF supplemental and concentration grants the LEA estimates it will actually receive based on of the number and concentration of unduplicated students in the current school year.
- Estimated Actual Expenditures for Contributing Actions: Enter the total estimated actual expenditure of LCFF funds used to implement this action, if any.
- Estimated Actual Percentage of Improved Services: For any action identified as contributing, being provided on a Limited basis only to unduplicated students, and that does not have funding associated with the action, enter the total estimated actual quality improvement anticipated for the action as a percentage rounded to the nearest hundredth (0.00%).
 - Building on the example provided above for calculating the Planned Percentage of Improved Services, the LEA in the example implements the action. As part of the annual update process, the LEA reviews implementation and student outcome data and determines that the action was implemented with fidelity and that outcomes for foster youth students improved. The LEA reviews the original estimated cost for the action and determines that had it hired additional staff to collect and analyze data and to coordinate supports for students that estimated actual cost would have been \$169,500 due to a cost of living adjustment. The LEA would divide the estimated actual cost of \$169,500 by the amount of LCFF Funding identified in the Data Entry Table and then convert the quotient to a percentage. This percentage is the Estimated Actual Percentage of Improved Services for the action.

LCFF Carryover Table

• **9. Estimated Actual LCFF Base Grant**: Provide the total amount of LCFF funding the LEA estimates it will receive for the current school year, excluding the supplemental and concentration grants and the add-ons for the Targeted Instructional Improvement Grant Program and the Home to School Transportation Program, pursuant to 5 *CCR* Section 15496(a)(8).

• 10. Total Percentage to Increase or Improve Services for the Current School Year: This percentage will not be entered. The percentage is calculated based on the amounts of the Estimated Actual LCFF Base Grant (9) and the Estimated Actual LCFF Supplemental and/or Concentration Grants (6), pursuant to 5 CCR Section 15496(a)(8), plus the LCFF Carryover – Percentage from the prior year. This is the percentage by which services for unduplicated pupils must be increased or improved as compared to the services provided to all students in the current LCAP year.

Calculations in the Action Tables

To reduce the duplication of effort of LEAs, the Action Tables include functionality such as pre-population of fields and cells based on the information provided in the Data Entry Table, the Annual Update Summary Table, and the Contributing Actions Table. For transparency, the functionality and calculations used are provided below.

Contributing Actions Table

- 4. Total Planned Contributing Expenditures (LCFF Funds)
 - This amount is the total of the Planned Expenditures for Contributing Actions (LCFF Funds) column
- 5. Total Planned Percentage of Improved Services
 - o This percentage is the total of the Planned Percentage of Improved Services column
- Planned Percentage to Increase or Improve Services for the coming school year (4 divided by 1, plus 5)
 - This percentage is calculated by dividing the Total Planned Contributing Expenditures (4) by the Projected LCFF Base Grant (1), converting
 the quotient to a percentage, and adding it to the Total Planned Percentage of Improved Services (5).

Contributing Actions Annual Update Table

Pursuant to *EC* Section 42238.07(c)(2), if the Total Planned Contributing Expenditures (4) is less than the Estimated Actual LCFF Supplemental and Concentration Grants (6), the LEA is required to calculate the difference between the Total Planned Percentage of Improved Services (5) and the Total Estimated Actual Percentage of Improved Services (7). If the Total Planned Contributing Expenditures (4) is equal to or greater than the Estimated Actual LCFF Supplemental and Concentration Grants (6), the Difference Between Planned and Estimated Actual Percentage of Improved Services will display "Not Required."

- 6. Estimated Actual LCFF Supplemental and Concentration Grants
 - This is the total amount of LCFF supplemental and concentration grants the LEA estimates it will actually receive based on of the number and concentration of unduplicated students in the current school year.
- 4. Total Planned Contributing Expenditures (LCFF Funds)
 - o This amount is the total of the Last Year's Planned Expenditures for Contributing Actions (LCFF Funds)

- 7. Total Estimated Actual Expenditures for Contributing Actions
 - o This amount is the total of the Estimated Actual Expenditures for Contributing Actions (LCFF Funds)
- Difference Between Planned and Estimated Actual Expenditures for Contributing Actions (Subtract 7 from 4)
 - This amount is the Total Estimated Actual Expenditures for Contributing Actions (7) subtracted from the Total Planned Contributing Expenditures (4)
- 5. Total Planned Percentage of Improved Services (%)
 - o This amount is the total of the Planned Percentage of Improved Services column
- 8. Total Estimated Actual Percentage of Improved Services (%)
 - This amount is the total of the Estimated Actual Percentage of Improved Services column
- Difference Between Planned and Estimated Actual Percentage of Improved Services (Subtract 5 from 8)
 - This amount is the Total Planned Percentage of Improved Services (5) subtracted from the Total Estimated Actual Percentage of Improved Services (8)

LCFF Carryover Table

- 10. Total Percentage to Increase or Improve Services for the Current School Year (6 divided by 9 + Carryover %)
 - This percentage is the Estimated Actual LCFF Supplemental and/or Concentration Grants (6) divided by the Estimated Actual LCFF Base Grant (9) plus the LCFF Carryover Percentage from the prior year.
- 11. Estimated Actual Percentage of Increased or Improved Services (7 divided by 9, plus 8)
 - This percentage is the Total Estimated Actual Expenditures for Contributing Actions (7) divided by the LCFF Funding (9), then converting the quotient to a percentage and adding the Total Estimated Actual Percentage of Improved Services (8).
- 12. LCFF Carryover Dollar Amount LCFF Carryover (Subtract 11 from 10 and multiply by 9)
 - If the Estimated Actual Percentage of Increased or Improved Services (11) is less than the Estimated Actual Percentage to Increase or Improve Services (10), the LEA is required to carry over LCFF funds.

The amount of LCFF funds is calculated by subtracting the Estimated Actual Percentage to Increase or Improve Services (11) from the Estimated Actual Percentage of Increased or Improved Services (10) and then multiplying by the Estimated Actual LCFF Base Grant (9). This amount is the amount of LCFF funds that is required to be carried over to the coming year.

- 13. LCFF Carryover Percentage (12 divided by 9)
 - This percentage is the unmet portion of the Percentage to Increase or Improve Services that the LEA must carry over into the coming LCAP year. The percentage is calculated by dividing the LCFF Carryover (12) by the LCFF Funding (9).

California Department of Education January 2022